AbraClean





Complete Finishing Systems



#### **Complete Finishing Systems**

**Unit 2 Cleton Business Park Cleton Street** Tipton DY4 7TR

**Jedtec** 

01902 601 312 agrice@sfeg.co.uk www.completefinishingsystems.com

#### **Hodge Clemco Ltd**

36 Orgreave Drive Handsworth Sheffield S13 9NR

Sales - 0114 254 8811 Switchboard - 0114 254 0600 sales@hodgeclemco.co.uk www.hodgeclemco.co.uk

#### **Parent Company**

SurfacePrep 9000 Byron Commerce Dr. SW **Byron Centre Grand Rapids** Michigan, USA

#### www.surfaceprep.com

**Abraclean Ltd** Incorporating **Jedtec** 

4 Kelbrook Road Manchester M11 2QA

0161 480 8087 sales@abraclean.co.uk www.sfeg.co.uk

#### Hogg Blasting & Finishing Equipment Ltd

**10 Armstrong Road** Washington **Tyne & Wear NE37 1PR** 

0191 415 3030 info@hoggblasting.com www.sfeg.co.uk

Surface Finishing Equipment Group www.sfeg.co.uk Email: sales@sfeg.co.uk

#### Complete Finishing Plants • Equipment • Spares • Service • Hire



#### SurfacePrep UK incorporates:

Abraclean Ltd Incorporating Jedtec - based in Manchester Complete Finishing Systems - based in Tipton Hodge Clemco Ltd - based in Sheffield Hogg Blasting & Finishing Equipment Ltd - based in Washington, Tyne & Wear



SurfacePrep UK are one of the leading designers, manufacturers and suppliers of Abrasive Blasting Equipment, Abrasive Media, Blast Rooms, Finishing Plants, Spray Painting Equipment and Powder Coating Equipment in the UK.

Our group has over 100 years combined experience in this field.

We are agents for world leading manufacturers including Graco, Carlisle Fluid Technology, Gema, GVS-RPB Safety and Clemco but are not tied to a single manufacturer allowing us to provide independent and impartial advice on your application requirements.

Our comprehensive application knowledge along with a wealth of real-world experience allows us to provide a full range of solutions from the supply of the simplest consumable's up to the design and installation of large multi-function production facilities. By providing our customers with a reliable, cost effective service we have concentrated on expanding our client base through repeat business, excellent referrals, and recognising the opportunities of introducing new high quality products into the local and global market.

Since our conception we have continually strived to improve the quality of our service and are proud to have achieved ISO 9001:2015 Quality System accreditation. We have the philosophy of continuous attention to detail and complete customer satisfaction from start to finish. From the initial informed selection of the correct product, through the supply and installation of field proven equipment.

We employ a dedicated team of knowledgeable engineers, who can advise you on dependable and cost effective solutions to meet your requirements from initial consultation through to the design, manufacture and installation of your chosen product or system.

Our four branches in Sheffield, Manchester, Washington and Tipton house our manufacturing, testing, and training facilities, as well as holding large stocks available for delivery or collection from our trade counters.

Our Complete Finishing Systems branch are designers and manufacturers of complete powder coating and wet spray paint plants incorporating our latest energy efficient technologies.

While many of our customers are located in the UK and Ireland we also export to many parts of the world.

Our philosophy of providing the most efficient technology together with first class support ensures that we continue to provide the best service in the industry today.





elcometer







150 9001





Protecting you for life's best moments.



# SurfacePrep

SECTION ONE - POWDER COATING EQUIPMENT	2
SECTION TWO - COMPLETE FINISHING PLANTS	7
SECTION THREE - BLASTING EQUIPMENT	14
SECTION FOUR - SPRAY PAINTING EQUIPMENT	38
SECTION FIVE - PERSONAL PROTECTIVE EQUIPMENT	55
SECTION SIX - HIRE AND SITE EQUIPMENT	62
SECTION SEVEN - SERVICE AND TRAINING	67



**SECTION 1** 

Gema

ema

SECTION



### **POWDER COATING EQUIPMENT**

#### Gema Powder Coating Systems - Superior By All Measures



#### POWDER COATING OVERVIEW

Powder coating is increasingly accepted as the preferred finishing process for many applications. Increasingly stringent environmental regulations, rising costs in all areas, and demands by consumers for better quality and more durable products are among the challenges facing today's finisher. Powder coatings provides a solution to these challenges and others.

Powder coating is the technique of applying dry paint to the component. The powdered paint is normally applied by using a powder feed system and gun to electro statically charge and spray the powder onto the part. For some applications, the part being coated is dipped into a fluidised bed of powder.

The coated part is then heated in an oven, or via infra red panels, to melt and cure the paint. During the curing process a chemical cross-linking reaction is triggered and it is this chemical reaction which gives the powder coatings many of its desirable properties. The final cured coating is the same as a 2-pack wet paint.

Powder Coating gives a dry, clean, durable coating, and is environmentally friendly. Unlike liquid paint finishing where solvents are used, powder does not release Volatile Organic Compounds into the atmosphere. Unlike wet spraying, in many cases the over sprayed powder can be recycled for re-use. Powder coating itself generally requires a lesser degree of skill than wet painting.

Powder coating can produce a much thicker coating than convectional liquid coatings without running or sagging. Additionally a wide range of effects are easily accomplished which would be impossible to achieve with other coating processes.

Capital equipment and operating costs for powder coating lines are generally less than for conventional wet spray lines. With one of the world's largest installed bases of powder application equipment, Gema brings the confidence and expertise that comes with being the global leader in powder coating equipment. Gema continue to explore new ways to guarantee customers cost effectiveness and quality.

Gema have revolutionised the industry with products like the OptiFlex PRO manual and Opti automatic powder coating systems, advanced booth systems like the Magic Cylinder and Magic Compact, time saving products like the Colour Change Centre, and the dependability of the ZA Reciprocator. The Surface Finishing Equipment Group brings our customers the decisive advantages in powder coating technology. and we have vast experience in the supply and installation of a full range of powder coating equipment.

Gema's technology, quality, and research, coupled with the local backup and support of The Surface Finishing Equipment Group has brought our customers the decisive advantages in powder coating technology.



Gema

#### MANUAL POWDER MACHINES

Today's Powder Coaters have the challenge of spraying a multitude of colours and chemistries. The Optiflex Pro manual powder machine has the performance and control needed to achieve the best finish and highest powder savings.



#### **OPTIFLEX Pro**

PowerBoost<sup>®</sup>

Each Optiflex Pro Powder Coating Machine is supplied ready to run with: Hand Gun, Control Unit Injector, Powder Feed System of choice, all hoses and accessories.

- Efficient Powder Charging a high performance integrated cascade, with up to 100,000 volts can efficiently charge all powders.
- A new generation of spray nozzles provide excellent powder distribution and penetration needed to coat difficult geometries.
- On-Gun remote control allows flexibility to adjust common parameters without looking away from the work-piece.
- Operators can choose from 3 presets programs (flat parts, complicated parts or recoats) or store up to 20 custom programs for fine control.
- The Advanced Control Unit allows you to easily apply challenging powders such as metallic or special effect. Using Precision Charge Control ensures greater accuracy and adjustability of settings below 10 microamperes.
- The Optiflow Injector with inline design ensures precise and uniform powder delivery to the gun.



MODELS AND SPECIFICATIONS						
Code	Description	Electrical Requirements	Air Pressure Requirements	Air Flow Requirements	Powder Feed	Weight (kg)
1017911	Box Feed Unit	240V-140 VA	85-145psi	5cfm	Box	42
1017914	Hopper Fed Unit	240V-40 VA	85-145psi	10cfm	50L Hopper	46
1018965	Lab Unit	240V-40 VA	85-145psi	5cfm	4L Hopper	15
1017975	Stirrer Unit	240V-150 VA	85-145psi	5cfm	Stirrer	54

#### MODELS

www.sfeg.co.uk

SurfacePrep

Gema

Box Feed machine - OPTIFLEX ProB Recommended were the operator requires frequent colour changes.

Designed to use the powder directly from the powder box.

- Stirrer machine OPTIFLEX ProS Highly flexible and can handle all powder types. The hopper with stirrer arm can process powder amounts from a cup full to 10 kg without leaving residue.
- 50 Litre Fluidised Hopper OPTIFLEX ProF Stainless hopper with fluidized bed. Ideal for medium / large production runs with infrequent colour changes. The hopper gives very uniform powder feed.
- 5 Litre Hopper machine OPTIFLEX L The perfect solution for laboratory powder coating applications and short production runs designed for a maximum of 2 kg of powder.
- Application Cup machine OPTIFLEX C Ideal for powder manufacturers or sample testing. The application Cup attaches directly to the bottom of the powder coating gun.









#### **POWDER BOOTH**

#### A spray booth is a necessity for every powder coating operation to:

- Effectively Extract material overspray from the work area.
- Control Environmental Emissions through the combination of appropriate Filtration Media and correctly specified ductwork and termination cowl.
- Comply with legal Health and Safety requirements as stipulated in Control of Substances Hazardous to Health (COSHH) regulations.
- · Reducing fire hazards from combustible powder dust.

#### Features:

- Our Powder Booths are designed specifically for powder coating extraction and offer the optimum solution available when compared to other types of booth.
- Modular Design is available in a variety of sizes and specifications to suit your application.
- The booth's 'plug and play' design requires only an electrical and compressed air supply for installation.
- Optional Castors allow the booth to be taken around the factory for manual rework jobs where needed.
- The Booth operates on the principle that the powder laden air is drawn through filters. Clean air is extracted back to the factory, and the powder is trapped on the surface of the cartridges.
- Operating on a re-circulating airflow principle. Air is drawn evenly across the face area and towards the filter section in the back of the enclosure. Over sprayed powder is drawn from the operators breathing zone, keeping the workplace clean and usable. This self-contained closed loop system causes no emissions to atmosphere thus eliminating environmental concerns.
- Pleated cartridges with a large surface area are used to maximise life and extraction rates.
- During the cleaning cycle a partial filter by-pass damper is operated, reducing airflow across the filter cartridges. This makes for more complete cleaning, whilst still containing dust within the enclosure.
- The clean air is diffused back into the work area at high level above the working enclosure. This means no ductwork to atmosphere is required, and no holes need be cut in the building. As air is returned to the factory, no separate fans for replacement 'make-up' air are needed, and there is no heat loss from the factory.
- A single slow speed belt driven fan delivers flexible performance with maximum efficiency.
- · All booths comply to ATEX requirements.
- Collection bins are built to conveniently take standard powder boxes as liners in each wheeled bin section. The box of waste powder can then be stored in the oven and normally placed in a skip saving disposal costs.



#### Gema

SurfacePrep **www.sfeg.co.uk** 

#### **AUTOMATIC POWDER SYSTEMS**





#### **POWDER BOOTH**

Gema are the recognised world leader in Automatic Powder Coating Systems, incorporating reciprocator mounted automatic powder guns, quick colour change booth, magic powder centre, bulk bag feed unit and high capacity cyclone and after filter.

Gema's technology, quality, and research, coupled with the knowledge, spares and service backup of The Surface Finishing Equipment Group bring our customers decisive advantages in powder coating technology. A selection of products from the Gema range is shown below.

#### OPTI AUTOMATIC POWDER GUN, OPTISTAR CONTROL UNIT, AND OPTIFLOW INJECTOR

- Integrated 100,000 volt Cascade with provides maximum charging and powder transfer.
- · Sealed gun-body stops cross colour contamination.
- · Large tube and range of nozzles for best coating pattern.
- Quick-change hose connector.
- Simple to use Control Unit stores up to 250 programs and allows for fast recall of all settings.
- · Patented Digital Valve Control, offers high precision and repeatability.
- Optiflow Powder Pump is simple to maintain with one wear part and consistent uniform powder delivery.

#### QUICK COLOUR CHANGE BOOTHS AND POWDER CENTRE

Changing powder colours can be costly and time consuming. Any cross contamination between colours must be avoided.

Gema produced the Magic Booth and Opti Powder centre to minimise this downtime. A fully integrated powder management system. The Opti Centre uses the powder directly from the original 25kg bags. The internal cleaning of the suction tubes, injectors, powder hoses and guns takes place automatically. A level probe ensures an even powder output and detects when the powder container is empty.

#### Advantages:

- Quick Colour Change System.
- Very Short Cleaning Times.
- · Plastic sandwich-wall booth surfaces are non-conductive to minimize powder accumulation.
- Easy-access booth design allows an operator to quickly perform any manual cleaning procedures from outside the booth.
- · Powder quantity in the recovery system kept to a minimum.
- Optimum coating conditions in the booth for high quality work.
- Space saving design.



#### RECIPROCATORS

Used in powder systems worldwide to mount and move automatic powder guns. The Gema ZA reciprocators provide easily programmable and accurate automation of powder gun movement. This give best powder coverage, coating quality, and minimum powder wastage for each batch of components.

- The Gema ZA Reciprocator is an easily programmable, reliable, and maintenance friendly unit.
- Allows you to easily and precisely control gun positioning and movement for maximum flexibility.
- Displays accurate digital readouts.
- Up to 255 programmes can be stored for optimum flexibility.
- Multi axis systems are controlled by the Magic Control CM10 or the Compact opti-control CM20.



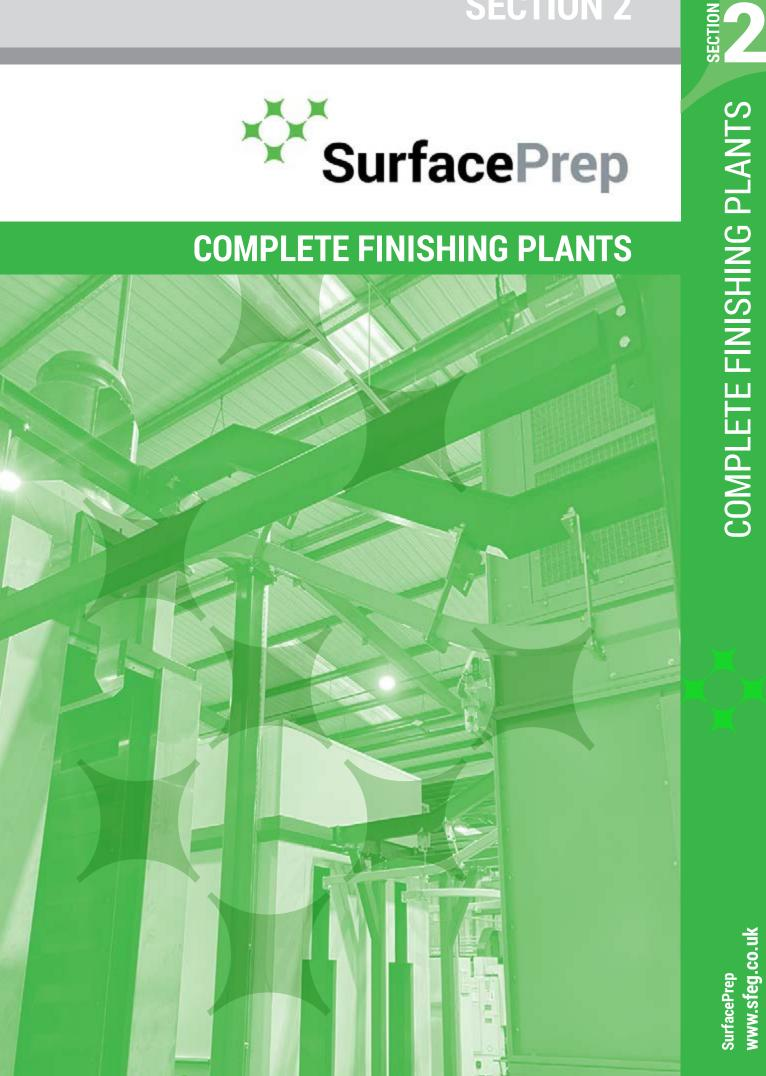
SurfacePrep www.sfeg.co.uk

Gema





# **COMPLETE FINISHING PLANTS**



# COMPLETE FINISHING PLANTS

#### INTRODUCTION TO COMPLETE FINISHING PLANTS

Complete Finishing Systems, part of SurfacePrep UK design, build, install and service ultra energy efficient complete finishing plants and equipment including:

- **Powder Coating Plants**
- Wet Paint Plants
- Pre-Treatment Plants

- **Batch Plants**
- Dry Filter & Wet Spray Booths
- **Box Ovens**



#### **POWDER COATING PLANTS**

Complete Finishing Systems design, manufacture and install complete powder coating plants which include, spray or enclosed pre-treatments, dry off ovens, powder booths, cure ovens and conveyor systems.

#### **PRE-TREATMENT SECTION**

The automatic pre-treatment sections spray the product with de greasing and etching chemicals. For batch plant systems one of our automatic enlosed multi-stage autowash & dry systems can be used.





#### DRY OFF OVEN

On a conveyorised plant the pre-treated parts pass through a tunnel style dry off oven operating at at around 100 degC in order to dry the parts ready for the powder application. For batch systems one of our solid panel RW5 insulated box ovens can be used.





#### **POWDER BOOTHS**

Several styles of powder coating booth are available including the standard stainless steel booth for spray to waste applications or plastic booths for fast colour change applications. Each booth is custom designed for the product size and chosen combination of manual and automatic powder spraying equipment. Access for the operator is either via an opening in the booth side or via a platform at one end of the booth to provide full walk round access.

The booth designs incorporate reciprocator slots for automatic guns and manual sprayer openings for operators using manual spray guns. All booths are linked to a cyclone and after filter to remove any surplus powder. Full powder recovery and recycling is possible using our advanced cyclone design with a bottom mounted sieve and powder pump, which returns the recycled powder back to the powder centre for re-use.







#### **CURE OVEN**

The cure oven is of solid panel RW5 Insulated construction with high efficiency 'No Flow' air-seal vestibules and air knives and is compatible with our proprietary advanced heat distribution & recovery systems.

With either single or multi-pass layouts depending on the available space. The cure oven typically heats the product to around 180 degC for 15-20 minutes to melt and cure the powder.

The burner fuel can be natural gas, oil or electric depending on the availability on site. Inverters can be fitted to the burners to improve the accuracy of the temperature control and improve fuel efficiency.

Electric or gas infrared stages can be added to the oven in order to provide a pre-heat zone to achieve fast powder gelling and reduce the length of the air circulated zone. They can also be supplied as a stand-alone oven for certain applications.







SurfacePrep

#### CONTROL SYSTEMS

From a basic push button/LED control panel to a fully integrated PLC controlled HMI system, our plant control systems are designed to meet the customers required level of automation, monitoring and reporting. The control panels include all the motor contactors, inverters for variable speed drives, timers and interlocks to enable the plant to be run and controlled in a safe and efficcient manner.

Our more advanced control systems include a touch screen interface for the operator who can see the plant status on a schematic plant layout and access historical data on plant performance. A further maintenance mode page is included with optional access restrictions for plant operation, error diagnostics and maintenance.



#### CONVEYORS

Our Rayridge range of conveyors are selected to give the required capacity to carry the product around the plant. The conveyor system includes the track and chain supported from the floor, together with the drive system and chain lubricator'

#### RAYRIDGE RR12 CONVEYOR

This medium duty conveyor has enclosed track and is available with either bottom or top entry. The conveyor carrying capacity is 30kg per pendant on a 300mm pitch. The chain uses custom bearings for long term reliability.

Individual pendants or flight bars can be used for more flexible loading of products or jigs.

#### **RAYRIDGE RR8 CONVEYOR**

This is our heavy duty conveyor with a standard 406mm pitch and load capacity of 63kg per pendant. Heavier loads can also be carried using a double pendant and load bar.

Both types of conveyor are available in a conventional or inverted stsyle, where the inverted style provides protection for the chain from overspray and dust is prevented from dropping onto the product.











# SurfacePrep www.sfeg.co.uk

COMPLETE FINISHING PLANTS

#### SPRAY-BAKE COMBI BOOTHS

Our dry filter 'Combi' spray /bake booths with optional fast roller shutter door system, high temperature insulation, side or roof mounted air handling plants, paint mix room, paint store and all-new electrical controls integrated for the processing of various components.







#### ENERGY SAVING SYSTEMS

Complete Finishing Systems continues to demonstrate an unrelenting focus on carbon footprint reduction via our ongoing innovation of new and ultra energy efficient plant technologies.

One of our purpose-built energy saving plant systems proved to reduce the total energy consumption of a pre-treatment plant by up to 90%. The efficiency, quality, and reliability of all our systems have proven to demonstrate similar savings, thus enabling many of our customers to secure Government energy efficiency grants of up to 100% of the capital purchase price.







SurfacePrep www.sfeg.co.uk

#### **BATCH PLANTS**

For customers looking to bring their powder coating in-house but at the fraction of the cost of a full automatic system, Complete Finishing Systems have developed a manual batch plant system comprising of:

#### AUTOWASH AND DRY PRE-TREATMENT

Our automatic enclosed multi stage pre-treatment system sprays the product with degreasing and etching chemicals prior to a final drying cycle leaving the products ready for powder or paint application.



#### POWDER BOOTH AND GUN SYSTEM

Cartridge filter booth for spray to waste application with reverse pulse jet filter system and LED canopy lighting. Each booth is custom designed for the product size with front access for the operator and rotating overhead jig rail to enable all round access for powder application.

GEMA Optiflex Pro system suitable for supply of powder directly from the manufacturers 25kg container, with mobile trolley, angled vibratory base and fluidized suction tube.





#### **BOX CURE OVEN**

Our Box Ovens designed for maximum efficiency using double skin RW5 insulated composite panels and the latest in burner and fan technology.





#### **CONVEYOR SYSTEM**

With infinite configurations to suit the available workshop space, our overhead manual conveyor system comes with custom easyflow bearings for ease of movement and long term reliability.



#### CARTRIDGE FILTER, DRY FILTER AND WATER WASH SPRAY BOOTHS

Our range of Dry Filter or Cartridge Filter Powder Coating Spray Booths are specially designed for use with dry powder paint. The high efficiency cartridge filters located behind perforated screens, allow extracted air to be discharged directly back into the factory environment. This eliminates the need for extraction ducting (meaning no holes to cut in your building roof, and associated heat loss) and the need for heated air replacement systems. The filters can be cleaned by a blast of air from inside the filter blowing the powder off for collection into the base of the booth. For those using just one colour, the powder can be reclaimed and used again.

These booths are manufactured in modular sections and are shipped fully wired and tested for simple installation.

Powder Booths can be built into closed booth systems to vastly reduce external contamination of your painted products. Often put into conveyorised systems where 2 booths are positioned opposite facing each other to coat both sides of the product.







Our range of Pumped Water-Wash Spraybooths are designed to fit with the needs of small finishing operations, or as an integral part of a larger finishing facility.

Our water wash Spraybooths are designed to give an area for spraying your product that will minimise the dispersion of overspray and fumes into adjoining areas. The booth works by extracting air through a series of "dustbins" that have water sprayed into them, the air then passes through a series of baffles and forcing that air out to the atmosphere. The extracted air is then replaced by air outside the booth. This replacement air is then extracted and forms a continuous cycle, which sustains a set airflow through the booth.





#### BOX OVENS

Our Box Ovens are constructed from double skin RW5 insulated composite panels powder coated to customers specified colour (BS 18E53 as standard) The panels are insulated with a core of 100mm thick mineral wool insulation and are jointed using a CNC machined joint designed to minimise heat transfer from inner to outer sheets. External wall panel joints are smooth, with internal joints being bolted and capped. External wall panels and joints are cool to touch whilst the oven is in operation.

The burner is supplied with a packaged and pre-piped valve assembly, including the safety valves and controls. The burner has a modulating operation to enable an accurate flame turn down at both ends of the operating temperature range, and is specified for natural gas as standard, with electric and oil options available.

The oven doors can be configured with work rail slots and single sided entry with one pair of double hinged insulated doors, or as a through type oven with two pairs of double hinged insulated doors. The doors are double skinned and insulated with 100mm thick mineral wool insulation and painted externally to match the wall panels.



.....

# SurtacePrep www.sfeg.co.uk

**SECTION 3** 



# **BLASTING EQUIPMENT**

#### **INTRODUCTION TO BLAST CLEANING**



Surface Preparation is used to remove existing paints, corrosion, oxidization, or graffiti and to give the surface an etch to allow coating adhesion.

In many cases Abrasive Blast Cleaning can provide the optimum method of surface preparation.



#### ADVANTAGES OF BLAST CLEANING

- · Faster than other methods such as wire brush, chipping hammer, needle scaler.
- · Fastest production of all techniques of surface preparation.
- Fully Controllable Selection of equipment type, abrasive media used, pressures, duration of blast etc., Allows for a light blast of stonework to 'full back to white metal' preparation of heavily contaminated steel.
- Can be used to both remove existing coatings and give a surface profile to ensure a strong bond with the new coating when it is applied.
- · Low vibration compared to alternative methods.

#### **TYPES OF BLASTING**

- **Pressure Blast** a pressure vessel using dry abrasive media is a popular economical and versatile method of blasting for most applications such as removing rust from bridges and other steel structures. Can be fitted with a vacuum system to provide a dustless operation.
- Wet Blast in situations where dust free or a gentler blast without damaging the underlying surface is required the Satblast unit is ideal. Applications include removing graffiti from stonework, and white line removal from roads, and dustless blasting of steelwork.
- Wheel Blast used in fixed installations with ball shot to clean and peen surfaces by impact.
- · Suction Blast used when more gentle cleaning is needed, requires less equipment.

#### **OPEN OR CONTAINED BLASTING**

- · Open Blast often used by on-site contractors were the media will not be recovered.
- · Blast Rooms provide a enclosure for containing dusts and collecting and recovering media.
- · Blast Cabinets normally used to blast smaller objects in a contained environment.

#### **BLAST MEDIA**

A large variety of medias can be used each with its own performance and cost trade-offs. The main categories are:

- · Expendable Abrasives these are low cost one use only abrasives.
- Reusable Abrasives these are initially more expensive can be used several times where collection and recovery is possible.

#### **PORTABLE ABRASIVE BLAST POTS**



#### INTRODUCTION

Our portable blast machines have been improved and refined from years of feedback by leading contractors and industrial customers. The result is a range of rugged machines, which offer the features, and reliability users have demanded.

#### **FEATURES**

- Wide range of configurations and options to customise to your requirements.
- Designed and manufactured to the European Pressure Equipment Directive 97 / 23 /EC.
- Fully CE Marked in compliance to the Machinery Directive 2006 / 42 / EC.
- Low centre of gravity makes them ideally portable and stable for contracting or site work.
- · Easy to load filling head with Safety Guard.
- Large hand-hole located for easy access to allow internal inspection and maintenance.
- Remote control deadman system with silencer for operator safety, water separator (for reduction in condensation problems), and abrasive metering valve.
- Safety Pressure Relief Valve.

- Choice of Abrasive Metering Valve types to provides precise metering of all types of media.
- Pop-up valve provides fast pressurization and quick abrasive loading.
- Available for sale or hire in sizes of 25 to 275kg capacity to suit a wide variety of applications from stone cleaning, marine, civil, metal restoration, and offshore.
- Use of the machines can be tailored to the job requirements by the selection of different blasting nozzles and heads, and the use of the appropriate abrasive type media.
- HF Version has additional pressure control features for more delicate cleaning work.
- High Pressure Versions available for increased pressure and production.
- The name plate is stamped with a unique serial number to identify each unit.

SPECIFICATIONS				
Model	Capacity	Shell Diameter	Height	Dry Weight
AH-10 / 1028	20L	10"	715mm	35kg
AH-14 / 1440	50L	14"	1125mm	65kg
AH-20 / 2040	100L	20"	1000mm	115kg
AH-24 / 2452	200L	24"	1350mm	180kg

#### **PORTABLE ABRASIVE BLAST POTS**

#### SIZES

•	Model 1028	The most compact pot in the range which can be put in the back of an estate car for easy transportation. Typically used for small jobs, touching up, or occasional blasting.
•	Model 1440	This model still offers easy transportation and manoeuvrability by one man, but holds three times the abrasive of the model 10.
•	Model 2040	A very popular pot with professional shot blasters. Ideal for medium to large projects and suitable for transportation in a small van.
•	Model 2452	Our largest pot is ideal for large cleaning projects where downtime due to refill needs to be minimised.
•	Soda Blasting Pot	Designed for the particular demands of soda blasting and includes features to ensure smooth uninterrupted flow of soda, to give a gentle cleaning action with little or no effect to the underlying surface.

#### ABRASIVE METERING VALVE

Choice of: Microvalve, Steel Grit Valve, Thompson Valve, Saunders Valve or Dry Sand Valve.
 See page 33 for details on each valve.

#### **REMOTE CONTROL SYSTEM**

• Choice of: RMS100, RMV50 or Combo Valve. See page 34 for details on each.

#### **HF MODELS**

・ Model HF

The blast pots listed above can be supplied as an HF model. This has an additional Pressure Regulator and air operated Abrasive Metering Valve (except Model 10). This provides exact control of blast pressure and abrasive flow as required for delicate work.



RADEX

rpt

#### PACKAGE OPTIONS

The machines can be supplied as a bare pot or a ready to use package with a choice of accessories as shown:

- Nova Blast Helmet c/w Belt and Regulator See page 56, with spare visors.
- 10m Twin Remote Lines with Deadman's Handle.
- 10m Blast Hose c/w fittings See page 28.
- 10 metres breathing air line See page 35.
- · The hose lengths can be increased at additional cost.
- Blast Nozzle standard or Silicone Nitride long lasting See page 30.
- Heavy Duty Gauntlets.
- Breathing Air Filter Radex free standing See page 59.
- Pot Sieves stops debris and caked abrasives from entering the pot to minimise blockages. Pot lids - used to prevent rain and foreign objects entering the pot.









SurfacePrep www.sfeg.co.uk

#### SATBLAST PORTABLE DUSTLESS BLASTING SYSTEM



#### THE SATBLAST SYSTEM

The versatile Satblast is a fully saturated wet blasting system which offers a modern solution for environmentally friendly blast cleaning. The Satblast has been developed to provide controllable abrasive cleaning power which is ideal for dustless blasting of all surfaces including stone, concrete, brick and steel. It is also effective in removing rubberised paints and bitumen.

- · Operates at fully adjustable pressures from 20-100psi.
- · Low water volume Blasts with a mist not a water jet.
- · Fixed fill of water and abrasive, no constant water supply required.
- The unit can operate at very low pressure for stone, brick and concrete cleaning avoiding water ingress into cracks and crevices and eliminating damage to the surface of the bricks etc.
- The unit also operates at high pressure for powerful blasting and cleaning to provide a key on steel and concrete.
- The Satblast is a fully pneumatically operated unit and is available in an ATEX version for use in hazardous areas such as the offshore and Oil and Gas industries.
- · Can be used with a variety of medias.
- · Often uses less abrasive when compared to dry blasting alternatives.
- 'Dust Free' operation protects your operatives and passers by from dust inhalation. No dry dust ingress into adjoining properties.
- Full CE Marked and designed in accordance with the Pressure Equipment Directive 97 / 23 / EC.
- Often improves production rates.

SPECIFICATIONS						
Model	Capacity	ATEX Approved	Dry Weight	Standard Package Includes		
SATB 50 Mk II	100L	No	120kg	Satblast Unit, 10m Blast Hose,		
SATB100 Mk II	200L	No	190kg	Silicon Nitride Blast Nozzle, Operator Face Shield, and		
SATB50 Mk II - Atex	100L	Yes	130kg			
SATB100 Mk II - Atex	200L	Yes	200kg	Ear Defenders.		

# ORDER CODES AND POPULAR SPARES Code Description CATIC Disl Air Descriptor

oouc	Description
SAT16	Dial Air Regulator
SAT 4	Panel Mounted Gauge
SAT 6	Emergency Stop / Depressurise Button
SAT 8	Air On Off Switch
149-525SC	Thompson Valve Repair Kit
SAT7	Choke Button
SAT13	Camlock - Male
SAT14	Camlock - Female
SHC1	Safety Helmet with face shield and ear defenders
SHC4	Replacement visor only for above (SHC1)
	SAT16 SAT 4 SAT 6 SAT 8 149-525SC SAT7 SAT13 SAT13 SAT14 SHC1

#### **TYPICAL USES**

- **Concrete** at low pressure for cleaning and washing away corrosive salts and / or in concrete repair at higher pressures for exposing aggregate, removing surface coatings and removing rust from Rebar.
- **Stone** at low pressure for gentle cleaning and graffiti removal.
- **Brick** at low pressure for gentle cleaning or removal of masonry paint.
- **Timber** at low pressure for stripping paint from hard woods.
- Fibreglass at low pressure for paint and coating removal.



SurfacePrep www.sfeg.co.uk

#### THE BLAST & VAC SYSTEM

Our Blast & Vac systems provide dust free blast cleaning which is ideal for the removal of hazardous coatings or for blast cleaning in sensitive areas where dust and debris are not permitted. While the blasting process is slower than open blasting the savings in dust containment time and cost often make this the ideal solution, even for non-hazardous coating removal.



#### Complete Blast & Vac System shown comprising of:

- Model 14 HF Blast Pot with Thompson Valve and Pressure regulator.
- Material Recovery Drum c/w lid and couplings.
- · Water bath dust filter drum c/w lid and couplings.
- Coalescing filter and support.
- 10m 3" Vacuum Hose, 2 x 2" interconnecting hoses.
- 10m of Blast hose and remote lines.
- AbraVac with Silencer.
- 2m x 1" Air Line.
- No 3 B&V Head with nozzle.
- Heavy duty water separator.

This package can be tailored to suit your requirements for example with longer hose lengths.

	ORDER CODES AND POPULAR SPARES			
Code	Description			
BNV1	Blast & Vac System complete with 10m hoses an	d No3 Head, as abo	ve	
BNV-3	No3 Blast Head complete BNV-6 No 6 Blast Head Complete			
B023	No3 Centre Tube	BNV6-CT	No 6 Centre Tube	
B250	Outer brush for 3 head	B280	Brush for No 6 head	
B255	Inner brush for 3 head	H250	Short Head complete	
BNV-5	Right Angled Nozzle	H302	90 Deg Angled Head	
B256	Outer brush for 5 head	H250	2" Vacuum Hose per m	
B257	Inner brush for 5 head	H302	3" Vacuum Hose per m	
BNV5-CT	No5 Centre Tube A425S Silencer			
Note: System requ	uires 375cfm @100psi	B506	Coalesing Filter Pad	

.....

#### **ADVANTAGES**

- · Recovers abrasive as it blasts
- · No mess and no contamination.
- Variety of heads to work on different surfaces, inner or outer corners, edges, vertical or horizontal.
- Totally pneumatically driven without need for electrical supply.
- Ideal for removal of lead paint, asbestos and other toxic coatings and operation in sensitive areas.
- Fully adjustable blasting pressure from 15 to 100psi.
- A HEPA filtration system can also be provided to give an additional level of extra fine filtration.

#### **USES / CASE STUDIES**

- Blasting steel pipe work in Channel Tunnel, Mersey Tunnel, and many other contracts.
- Removal of lead paint from Royal Mail post boxes.
- · Chemical works / food processing plants where no dust or residue is allowed.
- Asbestos removal contracts, and cement removal.



SurfacePrep www.sfeq.co.uk

#### **BNR BLAST & RECOVERY SYSTEM FOR CONTAINMENT OF TOXIC COATINGS**







#### **INTRODUCTION**

Our BNR Blast & Recovery System is a totally dust free blast cleaning system which is ideal for the removal of hazardous coatings or for blast cleaning in sensitive areas where dust and debris are not permitted. This unit incorporates a dry cartridge filter and can be fitted with a HEPA filter to achieve a very high level of filtration.



#### **FEATURES**

- Designed specifically for blast cleaning of hazardous coatings such as asbestos, lead paint and low level radioactive material.
- Contains all used media and removed potentially toxic contaminants directly into drums for disposal with minimal operator contact, and easy disposal in the appropriate manner.
- Blasts, Vacuums and Contains used media, coatings, and contaminants in one operation.
- Option for HEPA filter on the final air discharge ensures no airborne contamination.
- System can be manufactured fully bespoke to your requirements.
- Option to recycle the media if the application allows. Dust Free operation protects your operatives and passers by from toxic inhalation.
- · Fully adjustable blasting pressure from 15 to 100psi.
- Variety of heads to work on different surfaces, inner or outer corners, edges, vertical or horizontal.
- Options for pneumatic or electric driven vacuum generator.
- Designed to be used with virtually any type of abrasive.





- · Used by Asbestos Removal contractors for the removal and containerisation of Asbestos Dust.
- Used throughout the country to remove, and contain for disposal, lead paint from steel or iron structures such as railway stations.
- Used for removal of low level radioactive material so decommissioned steel can be recycled rather than dumped as hazardous waste.
- Used on contracts in Chemical Works. Food Processing Plants and Water Treatment Works, where dust and debris must be contained



<u>ww.sfeg.co.uk</u> **SurfacePrep** 

.....

We offer 3 different Spot Blasting Machines which are ideal for spot cleaning of small areas.

#### **POWER INJECTION GUN**

This suction-blast tool is designed for dry abrasive blasting where the air supply is limited or the job is small. The tool is lightweight and compact and ideal where setting up a conventional pressure blast machine would be awkward or inconvenient. The Power Injection Gun can be used with all common media to clean or etch metal, clean masonry, etch glass, and other durable surfaces.



ORDER CODES AND POPULAR SPARES				
Code	Description			
SG400	Complete Machine			
SG403	Spare Nozzle			
Т	TECHNICAL DATA			
Air Pressure	45 - 100psi			
Air Consumption	85 - 170cfm			
Weight	2kg			

#### **INTERNAL PIPE BLASTING TOOLS**

Our pipe cleaning tools are designed to blast clean the interior of pipes, tubes, flues, etc, removing stubborn milscale, rust, carbon, coke, paint, etc. The cleaning action leaves the surface free from dust, abrasive and contaminants ready for the application of long life coating systems.

These cleaning tools are suitable for both new and existing installation with complete 360° coverage without the need to rotate the component.

Tools simply couple via a blast hose to a suitable blast cleaning machine and are designed for one man operation.



Junior Holloblast - 19 to 51mm bore



Holloblast - 50 to 125mm bore



SpinBlast - 200 to 1500mm bore



IBIX

A lightweight portable blaster designed for small repair work. This unique low maintenance unit features a compact blast gun design so it is easy to operate in confined areas; this makes it ideal for automotive, shipping and offshore industries. High grade aluminium construction makes the unit very light. Wheels are fitted to allow the unit to be towed in a trolley form but the units can also be carried like a back-pack.

ORDER CODES AND POPULAR SPARES			
Code	IBIX13	IBIX28	
Technical Data	Model 13	Model 28	
Air pressure	2-7 bar	2-7 bar	
Air consumption	25cfm - 50cfm	25cfm - 50cfm	
Grit grain size	Up to 1.2mm	Up to 1.2mm	
Hose length	6m (standard)	6m (standard)	
Grit Capacity	13 Litre	28.7 Litre	
Height	95cm	85cm	
Width	45cm	45cm	
Weight (empty)	12kg	29kg	

SurtacePrep www.sfeg.co.uk

#### **BLAST ROOMS**



#### INTRODUCTION

A blast room can be a very productive facility and a valuable asset to a business if it is designed and equipped correctly.

#### **ADVANTAGES**

- · Many companies choose to purchase a blast room to offer them the control and cost advantages of bringing blast cleaning in-house.
- A blast room is used to contain both the work piece and the operator, and is designed to handle work too large even for the biggest blast cabinet such are vehicles, or large fabrications.
- The rooms can either be located inside a building or weather proofed to enable the room to be sited outside where factory space is limited.
- Due to the abrasive being contained with the blast room, it can be recovered and recycled. Media such as chilled iron or aluminium oxide can offer significant cost savings when recycled.
- Various types of abrasive recovery system can be incorporated to collect used abrasive, remove dust and fines and return the cleaned abrasive to the blast pot for re-use.
- A dust extraction system is included to keep the blast room air clear.

#### **FEATURES**

In all cases a site survey and consultation is recommended to exactly determine the requirements and provide a quotation for the most appropriate system. The optimum specification will be based on several factors and trade off's between frequency of use, initial cost, and features required. Our blast rooms incorporate:

- · Pressure blast pot for speed with remote control system for operator safety.
- Efficient dust extraction system to keep the work area clear for operator safety and productivity. This is achieved using a electrically driven dust extractor and suitably positioned inlet and outlet ducts in the blast room. The dust laden air is drawn through filter cartridges or filter bags.
- A Filter cleaning system by means of a reverse jet air pulses or via a shaker motor.
- Breathing air filtration system and air fed blast helmet for the operator.
- Abrasive recovery system vacuum, bucket elevator, bucket elevator fed by a screw conveyor.
- · Rubber lining to protect the room structure.
- · Dust proof lights.
- Safety door interlock.





SurfacePrep www.sfeg.co.u<u>k</u>

#### **BLAST ROOMS**

#### Key features of our blast rooms are shown below.

#### ABRASIVE RECOVERY SYSTEM

#### The abrasive recovery system:

- · Returns the used abrasive to the blast pot ready for re-use.
- · Clean and grade the abrasive to remove dust and fines.
- Provide additional abrasive storage capacity.

#### VACUUM DRIVEN RECOVERY

Our Vacuum Unit incorporates a vacuum generator and cartridge dust extractor unit and the storage silo and dust separation unit, which fits on top of the blast pot.

Abrasive is swept into a floor hopper in the blast room from where the vacuum system conveys it to the separation unit and storage hopper. Dust and fines are removed to the cartridge dust collector and the cleaned re-usable abrasive falls into the storage hopper ready for re-use. As the complete system is air driven the air supply normally used for the blast pot can be used to power the recovery system once blasting has stopped.

#### **BUCKET ELEVATOR**

The overall principle is similar, but instead of a vacuum being used as above, an electrical motor drives abrasive collection buckets on a belt. The bucket elevator then discharges the recovered grit through and airwash unit to remove the dust and fines from the reusable media.

The initial cost is greater, but much higher volumes of grit can be recovered, typically up to 10 tonnes per hour. A scalping drum can also be added before the air wash unit to automatically remove over size debris. After cleaning the re-usable media falls into the storage hopper above the blast pot(s) ready for re-use.

#### SCREW CONVEYOR / SCRAPER FLOOF

In high production environments screw conveyors can be incorporated into the floor to reduce the time to sweep the used abrasive to the recovery collection chute. A Screw Conveyor consists of helical screws which sit in troughs below the blast room floor and move abrasive to the bucket elevator.

The optimum recovery system is a full floor recovery system which often includes a set of scraper floor units so that no production time needs to be spent on sweeping up used media.

A Scraper Floor is a row of pneumatic cylinders driven blades across the abrasive, transferring it to the bucket elevator. Both systems are located below an open mesh floor so that all the abrasive is automatically recovered and recycled without operator intervention.

#### CONSTRUCTION

Blast rooms come in many shapes and sizes with various construction methods for the blast room structure. Small rooms are often made from a shipping type container with the necessary modification. Larger rooms are usually made from double skinned insulated panels in order to minimise noise levels in the area.

Consideration is needed to the size, weight, and access requirements of the work-pieces being blasted. Work pieces are generally positioned on a trestle or bogie in the middle of the room for blasting and should not be lent against blast room walls otherwise premature wear will occur.

Heavy products can be transferred into the room either by forklift truck, bogie on tracks or via overhead crane using a crane slot in the blast room roof.







SurfacePrep www.sfeg.co.u





#### **CASE STUDY 1**

A major North East engineering company required a doubling of their existing Powder Coating facilities and Hogg Blasting & Finishing secured the contract. This included:



• Removal and refurbishment of existing Gema Powder Coating Equipment from a sister plant in Scandinavia.

#### INSTALLATION, INTEGRATION AND COMMISSIONING OF:

- Gema GA02 Automatic Powder Guns, Control Drawers, and Optiflex Powder Pumps.
- · Pre-treatment system 4 stage, stainless steel; in line length 21 metres.
- Dry Off Oven gas fired, 22 metre length.
- Curing Oven gas fired, triple pass, air recirculation type.
- Flight Bar Conveyor system 170 metre length, variable speed, continuous.
- · Control Panel custom built and fully integrated panel.
- · Automatic powder paint booth, cyclone and after filter (using a combination of new and refurbished)

Additionally, for the same factory, the Paint Spray System was upgraded with Devilbiss Advanced Spray Guns, Honeywell Sperian Airvisor 2 Masks, and Norgren 3 Stage Breathing Air Filters.

#### **CASE STUDY 2**

A maintenance contractor in Norway required a facility to blast and paint offshore oil drilling equipment and components. SFEG worked in conjunction with our Norway Partner, Paintbox Pro, to design, manufacture, supply, and install a complete new process facility.



#### THE BLAST AND PAINT FACILITY ENCOMPASSED:

- Wash Down Room
- Blast Room for carbon steel, Blast Room for stainless materials
- 2 x Blast Pots, Dust Extraction, Abrasive Recovery
- Graco NXT Paint Pump
- RPB Blast Helmet, Spray Mask
- Spares and maintenance package



#### TO COMPLETE THE PROCESS FACILITY, PAINTBOX PRO SUPPLIED

- Spray Painting Room with AHU and Extraction
- Paint Kitchen with Extraction
- Paint Storage Room with Extraction

BLASTING EQUIPMENT

#### **BLAST CABINETS**

#### **PRESSURE FEED CABINETS**

Our range of Pressure Feed Blasting Cabinets are free standing, self contained blast cleaning machines suitable for removing tough coatings at a high production rate, and using a wide range of blast media.

- A Pressure Vessel provides high power blasting for a variety of applications.
- Cleans up to 5 times as fast as a suction cabinet for high production environments.
- Range of sizes and options available
- Simple foot operated on / off operation.
- Metering valve allow precise control of media entering into the air stream and enables full utilisation of a wide range of blast media sizes and types.
- Cyclone abrasive separator automatically recovers, cleans and recycles abrasive during operation.
- Dry cartridge dust collector filters air, with reverse pulse cleaning



#### SUCTION FEED CABINETS

Our Suction Feed Cabinets are free standing, self contained blast cleaning machines. These are generally designed for occasional use, rather than a high production environment.

- Simple Operation using Foot Pedal on / off.
- Continuous Abrasive Recycling.
- Low Air Consumption.
- Air Pressure Regulator and Adjustable Grit Valve.
- Bottom Feed System.



#### TYPICAL CABINET APPLICATIONS

- De-scale and de-rust metal surfaces.
- Remove paint and powder coating (pressure only)
- Deburr, deflash castings and moldings.
- · Provide decorative finishes to metals.
- Etching of glass, stone, or metals.
- · Removal of release agents from moulds.
- Polishing.



# **BLASTING EQUIPMENT**

SurfacePrep www.sfeg.co.uk



#### INTRODUCTION TO EXPENDABLE ABRASIVES

There are 2 main classes of abrasive:

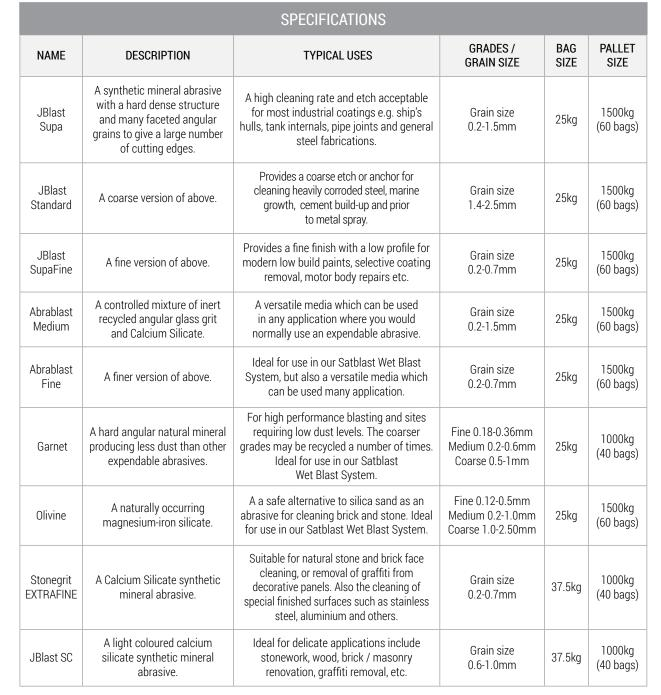
- EXPENDABLE as shown on this page.
- REUSABLE which are shown on the page opposite.

Expendable abrasives are generally designed for open nozzle blasting such as mobile blast pots, were the media is not recovered. After one use the media breaks down and is then discarded.

Non of our products contain 'free silica' allowing them to be used without the hazards of silicosis, which occurs if traditional sand is used.

The Surface Finishing Equipment Group stock a wide range of types and sizes to suit your application. The type of abrasive is usually chosen dependant on the material / coating to be removed and the substrate material eg, steel, stone, brick.

A summary of the most popular abrasives is shown.



#### Discounted rates for full pallets.



#### INTRODUCTION TO REUSABLE ABRASIVES

There are 2 main classes of abrasive:

- EXPENDABLE as shown on the page opposite.
- REUSABLE which are shown on this page.

Reusable abrasives are generally used for 'closed circuit' blasting such as blast cabinets or blast chambers, were the media is collected and re-used. Although initially more expensive than Expendable, reusable abrasive only breaks down gradually after each use. Additionally a regrading process on most systems separates out the fines and dust

so only good abrasive goes back to the pot / cabinet. The Surface Finishing Equipment Group stock a wide range of types and sizes to suit your application. A summary of the most popular abrasives and grades are shown. Please ask if you have requirements other than those shown below.

	SPECIFICATIONS					
NAME	DESCRIPTION	TYPICAL USES	POPULAR GRADES / GRAIN SIZE	APPROX HARDNESS		
Chilled Iron	A hard angular and dense abrasive which has sharp cutting edges to promote a rapid cleaning action. It quickly strips many types of surface contaminants from metal surfaces. Softer than aluminium oxide and does not fracture as easily.	Ideal for the fast cleaning and etching of painted or corroded parts such as steel fabrications, ferrous castings, and structural steelwork applications. The angular nature produces an etched surface on metal for superior adhesion of paint, epoxy, enamel, rubber and other coatings.	Fine > Coarse G07 (0.18 - 0.42mm) G12 (0.30 - 0.71mm) G17 (0.42 - 0.85mm) G24 (0.60 - 1.00mm) G34 (0.85 - 1.18mm) G47 (1.20 - 1.70mm)	8 Mohs		
Aluminium Oxide Brown Standard	Brown Fused Alumina belongs to the group of electrocorundum. It is produced by controlled melting of calcined bauxite in an electric arc furnace. It is an angular, durable and can be recycled many times.	Variety of applications, from cleaning engine cylinder heads, turbine blades, cleaning and preparing parts for metalizing, plating and welding. Being lighter than metallic media, it minimizes damage to thin materials by eliminating surface stresses caused by heavier media.	Fine > Coarse FEPA (Grain size µm) 220 (53 - 75) 120 (90 - 125) 090 (125 - 180) 060 (212 - 300) 036 (425 - 600) 012 (1400 - 2000)	8.5 Mohs		
Aluminium Oxide Virgin Brown	A purer and harder version of above.	Used when faster cutting rates are required than Brown Standard.	As Brown Standard	9 Mohs		
Aluminium Oxide Virgin White	A white coloured version of above.	Used when faster cutting rates are required and when minimal surface discolouring is required.	As Brown Standard	9 Mohs		
Glass Bead	Manufactured from lead-free, soda lime-type glass, made into a spherical shape. Glass beads are chemically inert are providing no risk of corrosion or contamination of the surface being blasted.	Primarily used in blasting cabinets for honing, polishing, peening, blending, finishing, removing light burrs and cleaning most light foreign matter. Provides a clean, bright, satin finish, with minimal alteration to the underlying substrate. Often used on stainless steel.	Fine > Coarse GB8844 (44-88 μm) GB53106 (53-106 μm) GB14974 (74-149 μm) GB150250 (150-250 μm) GB400600 (400-600 μm)	5.5 Mohs		
Steel Shot	Spherical grains made of moulten steel passed through a granulation process. Uses an impact rather than a cutting process, leaving minimal dust. A clean, smooth and polished surface through a peening action created by the acceleration of the shot is produced.	Both air powered, wheel blast, and floor blast systems can be used to accelerate the steel shot onto the surface of the part. Used for cleaning, and peening a metal surfaces. Used to impart compressive strength to load bearing metal parts such as crankshafts, engine turbine blades and springs.	Fine > Coarse S170: 0.42 - 0.71mm S230 0.60 - 0.85mm S330: 0.85 - 1.2mm S460: 1.20 - 1.7mm S550: 1.40 - 2.00mm	8 Mohs		

Bag size is 25kg, discounted rates for 1000kg (40 bag) pallets.

SurfacePrep www.sfeg.co.uk



#### SURFACEPREP BLAST HOSE

Our standard shot blast hose has excellent abrasion resistance for conveying highly abrasive media such as copper slag, steel shot, aluminium oxide, glass bead, etc.

#### Features:

- Antistatic construction reduces the build-up of static electricity and potential sparks.
- Working pressure 12 bar.
- · Long service life due to abrasion resistant tube.
- Wear of the tube less than 60mm<sup>3</sup> (DIN ISO 4649:2006)

#### Construction:

- Tube: NR / SBR / BR, black, smooth, antistatic, abrasion resistant.
- · Reinforcement: Textile wrapped.
- · Cover: SBR, black, antistatic, cloth impression.

SPECIFICATIONS					
Working Pressure         Safety Factor         Standard         Temperature Range					
12 bar	3:1	EN ISO 3861:1997	-40°C / +70°C		

SIZES AVAILABLE				
Our code for per hose per metre	Internal size mm (inches)	External	Wall Thickness	Full Coil Length
BH4	13mm (1/2")	27mm (1-1/8")	7mm	40m
BH6	16mm (5/8")	30mm (1-3/8")	7mm	40m
BH3	19mm (3/4")	33mm (1-5/8")	7mm	40m
BH5	25mm (1")	39mm (1-1/2")	7mm	40m
BH1	32mm (1-1/4")	48mm (1-7/8")	8mm	40m
BH2	32mm (1-1/4")	54mm (2-1/8")	12mm	40m

Note: Coil Size is 40 metres. Also available in cut lengths in multiples of 10 metre i.e. 10m, 20m, 30m

	ORDER CODES - BLAST HOSE ASSEMBLIES				
Code	Description				
BH1-ASSY-10E	1 7/8" OD Blast Hose Extension - with Claw Coupling at each end and twin remote lines				
BH1-ASSY-10N	1 7/8" OD Blast Hose with Hose Coupling at one end and Nozzle Holder at the other, includes Twin Remote Control Line and Deadman's Handle				
BH5-ASSY-10E	1 1/2" OD Blast Hose Extension - with Claw Coupling at each end and twin remote lines				
BH5-ASSY-10N	1 1/2" OD Blast Hose with Hose Coupling at one end and Nozzle Holder at the other, includes Twin Remote Control Line and Deadman's Handle				

Note: For longer lengths substitute the 10 for the length required, ie, BH1-ASSY-20E for a 20m length

ORDER CODES TWIN REMOTE CONTROL LINE			
Code	Description		
100-138	Twin Line - Green / Yellow - per metre		
AHC6	Nut and Tail 1/4 to suit		
AHC7A	O Clip to suit		
Full coil is 100 metres but can be sold per metre.			



#### **BLAST HOSE COUPLINGS AND GASKETS**



NHP1



**NOZZLE HOLDERS** Nozzle 25mm 32mm Blast Hose Holder Gasket for Gasket for

Threaded

Aluminium

Size Id x od (plastic) Nozzle Nozzle Retainer 1/2" x 1-1/8" NGO NGO CHE0 \_ 1" x 1-1/2" NHP1 NG25 LR1 NG32 1-1/4" x 1-7/8" NHP2 NG25 NG32 LR1 1-1/4" x 2-1/8" CHE N3 NG25 NG32 LR1

CHE0

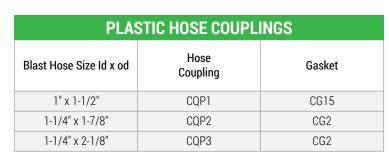
NHP2



CQP1



CQP2



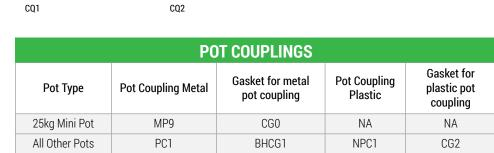


**METAL HOSE COUPLINGS** Blast Hose Hose Size Outside Gasket Coupling dia 1-1/8" CQ0 CGO 1-1/2" BHCG1 BHC5 1-3/8" BHCG1 BHC3 1-7/8" BHC2 BHCG1 BHC1 2-1/8" BHCG1



CQ0





#### **COUPLING AND NOZZLE HOLDER GASKETS**



CG15



CG2









**BLASTING EQUIPMENT** 

<u>ww.sfeg.co.uk</u> SurfacePrep

#### BLASTING NOZZLES

#### **INTRODUCTION**

Use of the correct Blast Nozzle is essential for an efficient blasting operation. Consideration must be given for the factors shown below.

- Nozzle Shape: Our standard nozzles utilise a venturi bore to create a wide blast pattern and increase abrasive velocity as much as 100% for a given pressure. This can give a 40% increase in productivity compared to straight bore nozzles. Our straight bore nozzles give a narrow concentrated blast pattern for spot blasting or cabinet work.
- Nozzle Bore: A large bore nozzle will allow high production rates if the volume and pressure of the air supply from the compressor is sufficient. If the nozzle bore does not match the compressor output the media will not leave the nozzle at high enough velocity to ensure blasting efficiency resulting in wasted abrasive and slowed rates - see opposite page for details.
- Nozzle Material: As the nozzle wears, the air requirement increases and if the air supply is not sufficient, the pressure will drop and blasting efficiency will reduce.

#### SILICONE NITRIDE

Our highest performance silicone nitride venturi nozzles are designed to potentially give many advantages over alternative materials. They can offer service life and durability similar to tungsten carbide, typically 20 times more wear resistant than boron alloy, are only about half the weight of tungsten carbide, and resist shatter better than silicon carbide. Complete with protective polyurethane jacket. Ideal for use with hard abrasives such chilled iron, and aluminium oxide.



#### **BORON ALLOY**

Our lowest cost venture nozzle. Ideal for contractors using expendable abrasives such as J Blast, or Stonegrit. Requires the use of an LR1 Retainer to clamp the nozzle into the Nozzle Holder.

Also available in a side outlet version.



#### **BLAST CABINET NOZZLES**

A range of straight nozzles suitable for concentrate, and detail work. Our range suits both pressure blast cabinets, and suction feed cabinet guns.



#### **ANGLED NOZZLE**

A range of single and multi-outlet angled nozzles suitable for applications such as blasting in box sections. Tungsten Carbide.



#### WET BLAST HEAD

Wetblast attachment fixes to the end of the blast nozzle and injects an even supply of water into the

abrasive stream immediately as it

leaves the nozzle. This suppresses the dust, but is not as efficient as our Satblast System - See page 18.

	ORDER CODES							
Description	Orifice Diameter	1/8" 3mm	3/16" 5mm	1/4" 6mm	5/16" 8mm	3/8" 10mm	7/16" 11mm	1/2" 12mm
Silicon Nitride	Full sized, venturi			SN-4/50	SN-5/50	SN-6/50	SN-7/50	SN-8/50
Tungsten Carbide	As above 45 angled				SANS5			
Boron Alloy	Full sized, venturi				CBSD-5	CBSD-6	CBSD-7	CBSD-8
Boron Alloy	Angled		CBSD-51					
Tungsten Carbide	Mini sized, straight	CT2L	CT3L	CT4L	CT5L	CT6L	CT7L	CT8L
Ceramic	For CS48				200-075	200-076		
Angled	1-3 outlets	Price on application						
Wet Head		WB-1						

#### **COMPRESSOR SIZE IS VERY IMPORTANT**

#### Keep your productivity up - Maximise your compressed air pressure and volume.

A blast cleaning operation's productivity level directly depends on the volume and pressure of the air passing through the nozzle. In operations with slow production rates, there's usually not enough air volume (cfm) and pressure (psi). A larger compressor will provide more air to support a larger nozzle, and a larger nozzle gets the job done faster. Also ensure air lines and blast hoses are of the correct size to minimise pressure losses.

HOSE AND NOZZLE SELECTION GUIDE FOR BLASTING AT 100PSI NOZZLE PRESSURE							
Nozzle number	No. 4	No. 5	No. 6	No. 7	No. 8		
Nozzle Size	1/4"	5/16"	3/8"	7/16"	1/2"		
CFM at 100psi	103	158	229	312	407		
Air Hose ID - minimum	25mm (1")	38mm (1 1/2")	38mm (1 1/2")	50mm (2")	50mm (2")		
Blast Hose ID - minimum	20mm (3/4")	25mm (1")	32mm ( 1 1/4")	32mm ( 1 1/4")	38mm (1 1/2")		

#### AIR CONSUMPTION (CFM) PER BLAST NOZZLE

NOZZLE	NOZZLE PRESSURE							
SIZE	50psi	60psi	70psi	80psi	90psi	100psi	120psi*	140psi*
No. 4 (1/4")	57	66	75	84	93	103	119	136
No. 5 (5/16")	89	103	117	131	145	158	186	214
No. 6 (3/8")	129	149	169	189	209	229	269	309
No. 7 (7/16")	176	203	230	258	285	312	367	422
No. 8 (1/2")	229	265	300	336	371	407	478	549
Relative Efficiency	47%	55%	64%	74%	86%	100%	130%	165%

\*Note: Ensure equipment is rated for these higher pressures

#### **AIR SUPPLY HOSES**

#### Get the most productivity from your air hose - use a larger ID hose.

When it comes to air compressor hose, bigger is always better. Running a large I.D. air line  $(1 \ 1/2" \text{ or } 2")$  from your compressor to your blast pot reduced the friction pressure loss caused in smaller, more restrictive sizes. Air pressure drops have a large impact on production. One 2" hose is better than 4 x 1" hoses.

#### Shorter is better. Don't loose pressure

Keep your air hose and blast hose lengths short. Put your compressor as close to the blast pot as possible, and keep your pot near your blasters to shorten the distance the air has to travel and keep pressure drops to a minimum. It's especially helpful to keep blast hose length short since pressure drops are even greater than in air hose because you're pushing abrasive and compressed air through the line.

MINIMUM COMPRESSOR AIR LINE SIZES				
NOZZLE ORIFICE SIZE	MINIMUM AIR LINE ID			
1/4" (6.5mm)	1" (25mm)			
5/16" (8mm)	1-1/4" (32mm)			
3/8" (9.5mm)	1-1/2" (38mm)			
7/16" (11mm)	2" (50mm)			
1/2" (12.5mm)	2" (50mm)			

#### THE GOLDEN RULE OF THUMB Every 1psi below 100psi pressure at the nozzle equates to a 1.5% LOSS of blasting efficiency\*\*

from	94psi	to	100psi	achieves*	9.4%
	90psi		100psi		16%
	80psi		100psi		35%
	70psi		100psi		57%



\* Ensure equipment is rated for these pressures \*\* Approximate calculated efficiency - actual efficiency realised will vary, depending on abrasive types, abrasive size, nozzle size, nozzle wear, hose size, hose wear moisture content of compressed air, temperature of the compressed air, etc.

.....

SurfacePrep WWW.Sfeg.co.U

#### **COMMUNICATIONS SETS AND AIR RECEIVERS**

#### **COMMUNICATIONS SETS**

- Allows essential communication between blast operators, pot man and supervisor.
- Wireless systems have a headset connected to a VHF handset via a PTT (push to talk) button. These are ideal for most sites and have a range of up to 2 miles.
- Older style wired sets are also available for use in areas where a radio signal may be lost or poor.
- Variety of options for number of users, and cable lengths.



Our Air Receivers or 'Air Pigs' have 2 functions:

- Act as a manifold to allow a single air source from a compressor to be distributed to several pieces of equipment.
- Act as a reservoir to hold air pressure and minimise fluctuations in air volume and pressure which could effect the operation of the equipment.
- · Small receivers are often used to distribute air to air tools.
- Larger receivers also act as a water separator and are used to supply blast pots etc.
- The manufacture conforms with 97 / 23 / EC Pressure Equipment Directive.
- A Safety Pressure Relief Valve is fitted for safety purposes.
- Variety of sizes available and can be fitted with a choice or valves and hose connections.





#### WATER SEPARATOR

- An efficient water separator is essential to prevent abrasive getting damp as then it will cause blockages and lost production.
- Three sizes of Water Separators are available to suit all blast pots.

Code	Used on	Connection Size
WSR13	Model 10 blast pot	1/2" BSP
WSR40S	Models 14 and 20	1 1/2" BSP
WSR40	Model 24	1 1/2" BSP



www.sfeg.co.uk **SurfacePrep** 

#### **ABRASIVE METERING VALVES**

Our abrasive metering valves are used to efficiently control the amount of abrasive media entering the air stream during blasting operations. Each valve has it's own features and advantages. A selection are shown below.









#### **MICRO VALVE**

Typical Uses: Fitted to Portable Blast Pots for use with all types of medias. Accurate abrasive control and long life. Thread Size: 1-1/4 bsp.

ORDER CODES AND POPULAR SPARES				
Code	Description			
MV-A	Standard Micro valve complete (as shown)			
125-8U	Urethane Sleeve			

#### **GRIT VALVE - RUBBER LINED**

Typical Uses: Fitted to Portable Blast Pots for use with all types of medias.

ORDER CODES AND POPULAR SPARES			
Code	Description		
GV2	Standard Full Sized Steel Grit Valve complete (as shown)		
GV1	Mini Steel Grit Valve complete for AH-10 Blast Pot		
GV2A	Replacement Rubber Liner for Full Sized Valve		
GV1A	Replacement Rubber Liner for Mini Steel Grit Valve		



#### **THOMPSON VALVE**

Air operated abrasive metering valve which opens to the preset position on receiving an air signal, eliminating the initial surge of abrasive. Typically fitted to our Satblast, Blast & Vac, or standard Blast Pots.

ORI	ORDER CODES AND POPULAR SPARES			
Code	Description			
TVC-A	Thompson Valve with 1-1/4 Threads and Tungsten Carbide Seat			
TVPU-A	Thompson Valve with 1-1/4 Threads and Urethane Seat			
149-SC13	Tungsten Carbide Sleeve			
149-13U	Urethane Sleeve			
149-525SC	Repair Kit			

#### SAUNDERS VALVE

Typically fitted to our smallest AH-10 blast pot.

ORDER CODES AND POPULAR SPARES		
Code	Description	
EGV1	Saunders Valve Complete - 1/2"	
EGV1A	Replacements Diaphragms for above	

# SurfacePrep www.sfeg.co.uk

#### **REMOTE CONTROL SYSTEMS**

A remote control system, popularly known as a 'Deadman' system, is essential for safe and convenient operation of a blast vessel. All our blast pots are fitted with this system. In operation a 'Deadman Handle,' attached to the blast hose, is held closed by the operator to keep the blast process operating. When the operator releases the handle (intentionally or in the event of an accident) an air signal is broken via control hoses to a valve on the blast vessel. This depressurises the machine and stops the blasting process.









A I		
The Pil		Co
		AA
		12
NN2 HA	ANDLES - AI	l n
	RM	21
	Fitted to many of our	hlag



1	0	-
	G	

Fitted to many	of our blast machines.
Code	Description
RM-21A	Handle Complete
RM22	Button Washer
RM27	Spare Spring
	·
	Code RM-21A RM22

QUICKSTOP	
For hands free s	safety
Code	Description
QSDH-MK2	Handle Complete
QSDHB	Button Washer

0.00	

into

NON BLEED	
This handle does not bleed air when in the open position saving air consumption.	
Code	Description
100-263	Handle Complete
263-525	Repair Kit

	SAFETY
Safety catch to prevent accident closure.	
Code	Description
SDH-1	Handle Complete
SDH1-6	Button Washer

#### **RMS-100 REMOTE CONTROL VALVE**

Typical Uses: Fitted to most of our Portable Blast Pots as standard.

ORDER CODES AND POPULAR SPARES	
Code	Description
RCV-2	Complete Valve 1-1/4 and Silencer as shown
RCV-1RKT	Seal Repair Kit for above
RCV1-23	Silencer and Core for above
RCV1-31	Union Elbow and Nipple for above
RCV-2RKF	Repair Kit with silencer core for RMS-100

#### **UNI-SK UNI FLOW VALVE FOR MINI POTS**

Typical Uses: Fitted to most of our AH-10 25kg Mini Blast Pots as standard.

ORDER CODES AND POPULAR SPARES	
Code	Description
UNI Complete Valve	Complete Valve as shown in picture
UNI-SK Seal Kit	Seal Repair Kit for above
UNI-EP	Silencer

KOMBI REMOTE CONTROL VALVE	
A alternative to the RMS 100 remote valve.	
ORDER CODES AND POPULAR SPARES	
Code	Description
ComboV-A	Complete Valve as shown in picture
223-525	Seal Repair Kit for above

#### **AUTO AIR VALVE**

Typical Uses: Fitted to our Satblast machine as a control valve via a pilot signal.

(	ORDER CODES AND POPULAR SPARES
Code	Description
AAV 125	Air Valve Normally Closed 1 1/4 bsp Complete (as shown)
123 525	Repair Kit for above

#### DEADMA andles work with all Valves above except Auto Air Valve

<u>www.sfeg.co.uk</u> SurfacePrep

BLASTING EQUIPMENT



### **AIR HOSES, VALVES AND FITTINGS**

	AIR HOSES				
ABRA CODE	DESCRIPTION				
JH14040RS	Airline - 1/4 bore rubber - per metre				
JH11008	Airline - 1/2 bore rubber - per metre				
AH1-10BL/B/R/Y	10m x 1/4"Air Lines black, blue, red, yellow, 1/4 ends				
AH1-20BL/B/R/Y	20m x 1/4"Air Lines black, blue, red, yellow, 1/4 ends				
AHR5M516	5m x 5/16 Rubber Airline with 1/4 ends				
AHR10M516	10m x 5/16 Rubber Airline with 1/4 ends				
AHR15M516	15m x 5/16 Rubber Airline with 1/4 ends				
AH315C3/4	15m x 3/4 inch Airline with Safety Claws				
AH415MWB	15m x 1" Airline (mandrel wrapped)				
AH4-15MWC	15m x 1" Airline c/w claws and clamps (mandrel wrapped)				
AH1-BA-10B	Breathing Airline - 10m				
100-138	Twin Line - Green / Yellow or Red / Yellow - per metre				



DIN 2817 SAFETY CLAMP WITH BSP SWIVEL FITTING





DEADMAN REMOTE TWIN LINE SWAGED BSP SWIVEL FITTING

**BREATHING AIR HOSE** 

**MISCELLANEOUS VALES AND FITTINGS** 

QUICK RELEASE COUPLINGS VARIOUS TYPES AND CONNECTIONS



BALL VALES 1/4" BSP - 2" BSP



CLAW COUPLINGS WITH MALE OR FEMALE BSP THREAD - VARIOUS SIZES





1/4" BRASS NIPPLES, NUTS, TAILS AND CLIPS



SurfacePrep www.sfeg.co.uk

BLAST POT HAND HOLE GASKETS Various types

Determining the quality of the shot blasted surface is essential to prevent potential costly future coating failure and rework. We supply a range of products designed to determine the quality of the blasted substrate. All of the products shown can be supplied with calibration and / or conformance certificates at additional cost.





### SURFACE PROFILE - TESTEX GAUGE

The Testex Gauge is used in conjunction with Testex Tape to measure the average maximum peak-to-valley height of the blasted profile. Testex Tape is compressed onto the blasted area using a burnishing tool. The Tape is then placed into the anvil of the Gauge to give the reading. Additionally the Tape can be labelled and kept as a record. Complies with International Standards: ISO DIS 8503-3, BS 7079-C5, ASTM D 4417-C and NACE RP 0287-95.

### **ROUGHNESS COMPARATOR**

The Surface Roughness Comparator is a 4 segment Plate that conforms to International Standard ISO 8503 and ASTM D4417 for grit and shotblast surface roughness comparison measurement. The Comparator is viewed alongside the test surface under a magnifier. The nearest profile to the Comparator determines the standard of finish.

### **DIGITAL SURFACE PROFILE GAUGE**

The Surface Profile Gauge allows the peak-to-valley height of blast-cleaned surfaces to be accurately measured within 1 micron in accordance with the ASTM D4417 Standard. The gauge is zeroed and then placed on the blasted area. The foot sits on top of the peaks and the stylus travels to the bottom of the valleys allowing the gauge to display the peak-to-valley height. Range of measurement is 0 - 1000 micron.

### **HYPODERMIC NEEDLE GAUGE**

A simple way of measuring the blast pressure just before the nozzle. Essential for knowing the efficiency of the blast process as a 1psi loss in pressure reduces production by 1.5%.

### **BLAST LIGHTS**

Clear visibility during blasting operations is critical to ensure blaster safety and the quality of the blast finish. Efficient dust extraction is very important as is adequate lighting. Our range of blast lights includes our 12 LED volt blast hose mounted light which can be connected to a portable compressor battery or transformer and our Nova3 LED battery powder light which attaches to the Nova 3 blast helmet.



### **NOVA 3 LED LIGHT**

- Efficient, high powered LEDs producing up to 650 lumens of concentrated light output
- · Mounts directly to the Nova 3 with no modifications required
- Battery lasts up to 6 hours on a single charge
- Batteries recharge in 3-4 hours
- Lightweight battery pack mounts to your belt
- Made from durable, long-lasting materials

12 VOLT - HOSE MOUNTED LED LIGHT		
Code	Description	
ABL	LED Hose Blast light – 12 volt DC	

ww.sfeg.co.uk

SurfacePrep

### **INDUSTRIAL BRISTLE BLASTER**





### **BRISTLE BLASTER**

The Monti Bristle Blaster® is a hand held tool, which is capable of Surface Preparation comparable to conventional blasting under the correct conditions. It can be offered where a conventional grit blasting processes is not practical or not permitted due to waste, space, or hazardous conditions. Blasting under the correct conditions. It can be offered where a conventional grit blasting processes is not practical or not permitted due to waste, space, or hazardous conditions.

- Removes corrosion or old coatings, cleans surfaces, and creates an etch for repainting.
- Ideal for spot-repair, site rework, and touch-up jobs such as weld seam preparation.
- Lightweight, Portable, Hand Held tool for jobs where access may be limited
- Abrasive free process limits dust produced
- Safer than Angle Grinding and produces superior results to Needle Scaling
- · Patented Accelerator Bar increases impact torque of the bristles
- Can produce a surface quality that is comparable to grit blasted surfaces
- Cleanliness of SA 2.5 and Profile of 40-120 $\mu m$  can be optimally achieved
- Replaceable Bristled Belts in 11 or 23 mm width and carbon or stainless steel materials
- Pneumatic Version is ATEX Approved for use in Zone 1 areas
- Pneumatic Version has air cooling and dust exhaust
- Electric Version in 110 v / 230 V available (non ATEX)

### TYPICAL APPLICATIONS

- Offshore Constructions such as Oil Rigs / Wind farms, Pipeline Construction and Repair
- Wind Turbine Maintenance, Ship Repair such as weld seams
- Hydraulic Engineering, Bridges, Petrochemical Plants

### **CARRY CASE INCLUDES**

- Bristle Blaster pneumatic or electric
- 5 x 23 mm + 5 x 11mm Belts
- Belt Holder and Accelerator Bar
- · Air Pressure regulators for pneumatic version

SPECIFICATIONS				
Model	BRISTLE BLASTER® INDUSTRIAL PNEUMATIC			
Weight	1.2kg / 2.6lbs			
Required Air Pressure	6.2 bar (90 PSI) for Bristle Blaster® Belt 23 mm 5.2 bar (75 PSI) for Bristle Blaster® Belt 11 mm			
Average Air Consumption	Approx. 17.5 CFM (0.5 m <sup>3</sup> /min)			
Free Speed	0 - 3500 min -1			
Air Inlet Size	R 1/4"			
Required Hose Size	3/8" ID (9.5 mm)			
Model	BRISTLE BLASTER® INDUSTRIAL ELECTRIC - 120V			
Weight	2.3kg / 5.1lbs			
Voltage	120 V ± 10 %			
Free Speed	0 - 3200 min -1			



**SECTION 4** 

0



# **SPRAY PAINTING EQUIPMENT**

G King

### **GRACO ELECTRIC AND PETROL SPRAY UNITS**

### **695 ELECTRIC UNIT**

### **7900 PETROL UNIT**









### **GRACO PORTABLE SPRAY UNITS**

### Manufactured by Graco – the world-wide leader in painting equipment.

- Fully CE Marked
- Electrically powered self-contained units do not require the use of an air compressor.
- GMax Petrol powered models are ideal for new construction sites where no power supply is available, and are powered by Robust Honda Petrol engines
- Supplied ready to go with Gun, Line, Tip, Toolkit, bottle of TSL oil.
- Can be provided as a compact Stand Mount unit for easy transport or Cart Mount for mobility.
- Max spray pressure 3300psi.
- Replaceable Filters stop debris from entering pump, or going onto job
- Pro-Contractors models feature Hose Reel, LED Display, Fast Flush, and Watchdog

### There are 4 main ranges to suit all applications :-

- ST Max units are the perfect solution for residential applications and light commercial jobs.
- Ultramax II are for the professional doing interior or exterior painting jobs such as renovation, new construction, and commercial contractors.
- Mark V and GMAX 7900 models can handle both standard paints and are also suitable for heavy materials such as fire retardant intumescent coatings.

Model	Code	Туре	Max Tip Size 1 gun (Th)	Туре	Motor (HP)	Weight (kg)
390 Classic PC Stand	17C347	Electric	21	Stand	0.625	14
ST Max 495 PC Pro Stand	17E873	Electric	25	Stand	1.2	15
ST Max 595 PC Pro Hi-Boy	17E878	Electric	27	Cart	1.6	33
Ultramax 695 Pro-Contractor	17E637	Electric	31	Cart	2.3	50
Mark V Pro-Contractor	17E662	Electric	39	Cart	2.8	66
Gmax 7900 Pro-Contractor HD	17E842	Petrol	47	Cart	200 cc	74

MODELS AND SPECIFICATIONS

SECTION

GRACO

SurfacePrep WWW.Sfeg.co.uk

We also stock a full range of Spares and Accessories such as repair kits, lances, and tips.

### SPARES AND ELECTRICAL PUMPS



LOWER PUMP REPAIR KITS				
Code	For Models			
18B260	Graco 390ST, 395ST, 495ST			
248212	48212 Graco ST Max 490-495-595, Ultramax 695			
248213	Graco Ultramax II 695, 795			
249123	Graco Ultramax II 1095 and Mark V			

	FILTERS				
Code	For Models				
244068	Easy Out - for Ultramax II / GMax II - 100 mesh - fine - blue				
244067 Easy Out - for Ultramax II / GMax II - 60 mesh - medium - black					
244071	Easy Out - for Ultramax II / GMax II - 30 mesh - coarse - grey				
243080	Easy Out - for ST Max - 60 mesh medium - black				
181072	181072 Suction Strainer - 1 inch - for King / 695 / GMax II				
181073	Suction Strainer - 1/2 inch - for Merkur				

### **TRI-TECH ELECTRIC SPRAYERS**



### **TRI-TECH ELECTRIC SPRAYERS**

The perfect solution for residential applications and light commercial jobs.

- Manufactured by TriTech a group which manufacturers parts for aerospace components.
- Fully CE Marked 110 Volt Model.
- Precision built, ultra-reliable, long lasting airless sprayers.
- Supplied ready to go with Gun, Spray Line, and Tip.
- Can be provided as a compact Stand Mounted unit for easy transport or cart mounted for mobility.
- Unique Design enables easy servicing.

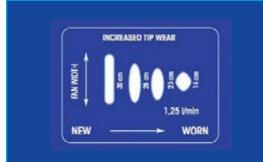
MODELS AND SPECIFICATIONS							
Model	Code	Stand / Cart	Max Tip Size	Spray Type	Max Flow (L/min)	Motor (kW)	Weight (kg)
Т5	600-800	Stand	25	Airless	2.27	0.82	16.8
Τ7	600-834	Cart	27	Airless	2.65	1.05	34.9
Т9	T9-CART	Cart	31	Airless	3.97	1.56	44

# SPRAY PAINTING EQUIPMENT

GRACO

SurfacePrep www.sfeg.co.uk

### **AIRLESS SPRAY TIPS**



Tip size - Thou. Inch	Material
007 - 009	Dyes
009 - 011	Ink
011 - 013	Stains Lacquers Oils
011 - 015	Enamels
013 - 015	Urethanes
015 - 019	Latex
015 - 019	Acrylics
017 - 021	Emulsions
023 - 031	Block fillers
029 - 035	Intumescents
031 – 043	Epoxies

### **AIRLESS SPRAY TIPS INFORMATION**

An airless spray pump pressurises the material being sprayed and forces it through the small orifice of the spray tip under high pressure. This process atomizes the paint in a controlled fan width and flow rate.

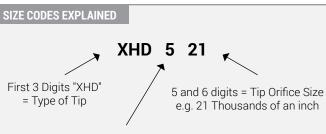
Choosing the correct tip will decrease overspray, provide the correct finish at the correct thickness, provide more control, and use less paint.

### Tip Wear:

• When a spray tip wears the orifice gets rounder which makes the fan pattern smaller. When a tip with a 12 inch wide fan pattern wears to a 9 inch fan pattern it uses 30% more paint over a 25% less area.

### Getting the most from your spray tip depends on several factors:

- Fan width picked to match the size of the object being sprayed.
- · Orifice size suited to the type of paint you are spraying and thickness required.
- · Pump Output each pump can only handle a tip up to a certain size.



4th Digit - spray angle - "5" is 50% angle, or multiply by 5 to get the fan width eg 5 x 5 = 25cm fan

ORDER CODES							
Description	Code	Colour	Typically used with	Max Pressure	Size Range (thou)	Holder Code	Seals / Seat Kit
	Reversible Tips - can be turned through 180 degrees to clear blockages						
XHD RAC	XHD-xxx	Grey	NXT Pneumatic Pumps	7250psi	7 - 81	XHD001	XHD010
RAC X Fine Finish	FFA-xxx	Green	Electric Pumps Petrol Pumps Merkur / G40 Air-Assisted Pumps	4050psi	8 - 14	246215	246453 Standard
RAC X Standard	PAA-xxx	Blue		4050psi	15 - 25	246215	248936 Strong
RAC X HD	HDA-xxx	Brown	Electric or Petrol Pumps	4050psi	27 - 71	246215	Solvents
Linelazer	LL5-xxx	Yellow	Linelazer	4050psi	13 - 55	243161	243281
	Non Reversible Tips - flat or button type						
Button Tip AA	GG4-xxx	Metal	G15 / G40 Air Assisted		7 - 39	24D439	
Button Tip Fine	163-xxx	Metal	All pumps	4050psi	08 - 32	220251	166969 Thin
Button Tip	269-xxx	Metal	All pumps	5000psi	11 - 35	220251	162863 Thick



ALL USE 246215 BLUE GUARD SHOWN

XHD Tip and XHD001 Guard







SurfacePrep

### **GRACO KING HEAVY DUTY SPRAYER**

### **KING SPRAY PAINTING PACKAGES**



The Graco King is the worldwide industry standard for airless spray painting. The name 'airless' derives from the fact that the material being sprayed is atomised by hydraulic pressure at the spray tip. Working at high pressures, the King is designed to cover large surfaces quickly. By varying the tip size a variety of coatings can be applied. King units are designed to withstand the harshest environmental conditions and easily handle the toughest protective coatings and corrosion control applications.

- High-Quality, High-Volume, High-Pressure
- Reduced Icing Potential up to 70% reduction with thermally isolated poppets
- Less Pulsation smoother changeover and no pressure drops
- Packings have enhanced edge loading and seven throat packings instead of five.

Choose between :-

- K Series King –air-operated for application of protective coatings on ships, bridges, construction vehicles, railcars, or containers, as well as interior and exterior painting and decorating, and the application of fire protective coatings.
- Contractor King a more compact air powered unit for high-volume and high-pressure waterproofing, fireproofing and protective coatings applications.
- E-series King electrically powered for sites where air is not available, perfect for touch-up, or in-plant application.

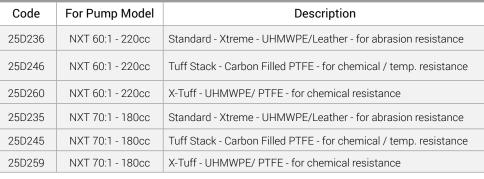
SELECTED MODELS AND SPECIFICATIONS - Contact us for more options						
Model	Description	Max Working Pressure (psi)	Weight (kg)	Gun Included		
K60FH1	King 60:1 Air Driven Sprayer	6000	97	XTR7 +		
279011	King 60:1 Contractor Air Driven Sprayer	6000	67	Silver Plus HP		
273246	King E 60:1 Electric Sprayer	6000	134	XTR7 +		

### **POPULAR SPARES**

MANIFOLD FILTERS AND SUPPORT					
Code	Description	Code	Description		
167024	30 mesh (coarse)	167026	100 mesh (fine)		
167025	60 mesh (medium)	186075	Support for filter		



Code	For Pump Model	Description
XTREM	E PACKING KITS (0	Contains upper & Lower packings, glands, O rings & Balls)







### AIR ASSISTED SPRAYER





### **GRACO MERKUR PAINTING PACKAGE**

The Graco Merkur Air Assisted Airless with PerformAA Gun package combines hydraulic airless pressure at the spray tip, plus the introduction of air into the fluid stream at the face of an air cap. The dual atomisation results in a fine spray pattern, giving a high quality finish that standard airless systems does not produce, whilst still maintaining a fast coverage speed.

Ideal for fast, professional fine finish spraying with light viscosity, water and solvent based materials. Typical uses are furniture manufacture, and joiners.

### Features:

- · Stainless steel pump for solvent and water based materials.
- · High efficiency coverage saves paint.
- · Low pulsation output / Self adjusting pump packings.

### Package includes:

- Choice of Cart, Stand, or Wall Mounted Pump.
- PerformAA Gun with Fixed or Reversible Spray Tip.
- Air and Paint Hose, Suction Hose and wand.
- 3 stage Replaceable Filter System from suction to gun.

### Performa AA Gun :

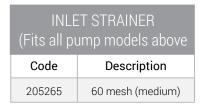
- PerformAA 15, 50 and Airless manual spray guns maximize operator comfort and productivity with proven, field-tested quality.
- Ergonomic handle and finger rest fit comfortably in any sized hand.
  Low gun weight (the lightest on the market) and ultra-light trigger pull reduce fatigue and muscle stress.
- Cartridge-style components make maintenance quick and easy, minimizing downtime.

### MODELS AND SPECIFICATIONS

Model	Description	Output at 60 cpm (l/min)	Max Working Pressure (psi)	Weight (kg)	Air Consumption @ 20 cpm
G45C19	45: 1 Package Cart Mounted Complete with Gun	3.0	4500	48	25 - 35 cfm
26B511	PerformAA Gun Only with Flat Tip	NA	5000	0.48	5 - 10 cfm
26B518	PerformAA Gun Only with Reversible Tip	NA	5000	0.48	5 - 10 cfm

### **POPULAR SPARES**

		MANIF	OLD FILTERS	
and a state of the	Code	Description	Code	Description
	167025	60 mesh (medium)	167026	100 mesh (fine)







GUN FILTER							
Code	Description						
205264	100 mesh (fine)						
205265	60 mesh (medium)						



**SECTIO** 

×

### **AIRLESS SPRAY GUNS**









### GRACO XTR-7 +

Typical Uses: Industrial Contractor with Pneumatic King / XP70 Pumps

SPECIFICATIONS									
Max Pressure Filter			Hose Swivel	Fluid Inlet	Diffuser	Weight			
7250psi	7250psi Built in		Built in	1/4 npt	7/8 UNF	0.91kg			
ORDER CODES AND POPULAR SPARES									
XTR723	Gı	un Comple	ete with filter, swi	vel, tip & guard					
273141	Re	epair Kit w	vith Diffuser, neec	lle & seals					
287032	287032 Filter - 60 mesh standard								
287033	33 Filter - 100 mesh fine								

### **GRACO CONTRACTOR PC**

Typical Uses: Decorating Contractor with Electric Airless Pumps.

SPECIFICATIONS									
Max Pressure Filter			Hose Swivel	Fluid Inlet	Diffuser	Weight			
3600psi Built in		Built in	1/4 npt	7/8 UNF	0.68 kg				
ORDER CODES AND POPULAR SPARES									
17Y043	С	ontractor	Gun with filter, sv	vivel, tip & guard					
17Y297	R	epair Kit w	vith Diffuser, need	lle & seals					
287032 Filter - 60 mesh standard									
287033	033 Filter - 100 mesh fine								

### **GRACO SILVER PLUS AND HP GUNS**

Typical Uses: Industrial Contractor with Pneumatic Pumps.

SPECIFICATIONS									
Max Pressu	re	Filter	Hose Swivel	Fluid Inlet	Diffuser	Weight			
See Below Option		Option	Option	1/4 npt	7/8 UNF	688g			
ORDER CODES AND POPULAR SPARES									
246240	Si	lver Plus (	Gun (5000 psi rat	ed) with 517 RA	.C X Reversit	ole Tip			
273334	Si	lver Plus I	HP Gun (7250 ps	i rated) with XHI	0519 Revers	ible Tip			
204940	204940 Hose Swivel - optional accessory - see page 48								
210500	Filter - optional accessory - see page 48								

### **GRACO PERFORMAA AIR ASSISTED AIRLESS GUN**

Typical Uses: low overspray with fine finish, light to medium materials, joineries.

SPECIFICATIONS								
Max Pressu	re Filter	Hose Swivel	Fluid Inlet	Air Inlet				
5000psi	Built i	Built in	1/4 -18 npsm	1/4 -18 npsm				
ORDER CODES AND POPULAR SPARES								
26B511	PerformA	A gun only with Flat ti	p					
26B518	PerformA	A gun only with revers	able tip					
205264	264 Filter - 100 mesh							
205265	205265 Filter - 60 mesh							

SECTION



www.sfeg.co.uk

SurfacePrep

### **GRACO PLURAL COMPONENT SYSTEMS**

The trend for the protective coatings industry is toward high solids, 2 component coatings. Formulated with less solvent, these coatings reduce VOC emissions and speed production with faster cure times, and tough protective qualities. The Graco XP70 and XM machines are designed to accurately feed, meter, and mix the paint and hardener at the correct ratio before pumping the mixed material to the spray gun.

### **FEATURES AND ADVANTAGES**

- Reduces material costs only mix as much material as you need to spray.
- Reduce solvent costs you only need to flush the static mix tube and hose to the gun.
- Provides consistent material quality to reduce rework.
- Materials are proportioned by precision pumps and mixed on-ratio at the mix manifold.

### TYPICAL APPLICATIONS AND COATINGS

- Applications Tanks, Pipes, Marine / shipbuilding, Bridges, Wind towers, Railcars , Water towers, Wastewater treatment, Structural steel, Refineries, Roof coatings.
- Coatings Environmentally-friendly high solids coatings, with little or no solvent.
- Hybrid polyurethanes, Epoxies, very high solids coatings - up to 100% solids content materials.

### GRACO XP70

## GRACO XM AND XM PFP



- Offers all the advantages listed above in the most economical package where primarily fixed mix ratios are used.
- Easy to operate only minimal instruction required.
- Six ratios are available: 1:1, 1.5:1. 2:1, 2.5:1, 3:1 and 4:1.
- Change the mix ratio by changing pump lowers.



- Offers all the advantages listed above where mix ratios may need to be changed for each job.
- · Change the mix ratio using digital display.
- Provides real time display of pressure, temperature, ratios, and flow with USB computer interface for data download to computer.
- The XM PFP (Passive fire protection) is a modified XM which is specifically designed to handle two-part epoxy intumescent fireproofing coatings.

	BASE MODEL SPECIFICATIONS									
Model	Mix Ratios	Weight (kg)	Fluid Viscosity Range without feed pumps	Gun Supplied						
XP70	1:1, 1.5:1. 2:1, 2.5:1, 3:1, 4:1	192 - 260	200 - 20,000cps	XTR7						
XM	1:1 to 10:1 in 0.1 increments	526 - 725	200 - 20,000cps	XTR7						

### **CUSTOMISATION OPTIONS**

Select your exact system - no more, no less - to complete your jobs accurately and reliably.

Options include:

- Material Heaters.
- Remote mix manifold.
- Agitators, Solvent Flush pumps.
- Feed pumps or hoppers.





### **GRACO PROMIX PLURAL COMPONENT PROPORTIONERS**

The Graco Promix Electronic plural component proportioners are ideal for solventborne, waterborne and acid catalyzed materials. The range includes 4 families.





### M2K

A low cost, entry level, fixed ratio mechanical proportioner. Available in 1:1 - 6:1 mix ratio's and ideal for mixing and applying the same material (or materials of the same ratio), where the sophistication of the electronic units is not required. Available in low pressure (conventional spray) and high pressure (air-assisted airless spray) options, the M2K is a simple to use introduction to plural mix spraying.

### **PROMIX 2KE**

Entry level electronic unit with options of built in pumps or flowmeter control with separate dedicated feed pumps. The 2KE records spray data and provides out of ratio and pot life condition alarms, along with timed flush sequences which can reduce your VOC consumption. The built in pump option is ideal for single material feed, whilst the Meter option can accommodate one or three colours with single catalyst.

### **PROMIX 2KS**

Higher level electronic unit with full colour expansion capability, up to 30 colours and 4 catalysts can be added to one system. Downloadable system data and network communication with a choice of sequential or dynamic mixing. The 2KS has manual and automatic options and is ideal for robotic integration.

### **PROMIX PD2K**

The PD2K is the highest level electronic 2k system. Utilising positive displacement pumps, the unit is ideal for short pot life materials and multiple colour changes, as the mixer is fitted to the sprayer's belt or directly to the robot arm. By moving the mixing point closer to the gun, the ProMix PD2K can reduce solvent use and mixed material waste by up to 80%. The unit also includes a high efficient monitoring and reporting package.



### Selection of the correct hose to join the delivery pump and spray gun is essential. Consideration must be given for the factors shown.

### **HOSE FACTORS**

- Pressure Rating what is the maximum working pressure you will use. This will be determined by the delivery pump and air supply pressure into the pump.
- Safety legislation states spray hose should have a min. burst pressure of 4 times the max. working pressure.
- Length what is the required length.
- Bore the internal diameter of the hose affects fluid flow rates. Small diameter hoses reduce flow rates. Additionally longer hoses and high material viscosity also reduce flow rates.
- Construction high pressure hoses require more layers of reinforcement in there construction.
- Flexibility and Weight larger bore and higher pressure hoses are both heavier and less flexible.



• Connection Threads - the most popular connection threads are 1/4 npt and 3/8 ntp female swivel.

We supply a range of hoses to meet these quality criteria. A selection of the most popular hoses are shown but bespoke specifications can be manufactured on request.

### **TEXTILE BRAIDED HOSE**

Typical Uses: Electric / Petrol Sprayers e.g. Graco St, Ultramax, or Gmax.

Model	Bore	Length	Threads npt (f)	Max Working Pressure	Min Burst Pressure	Standard Colour	Construction
SPR230.4.0200.N4	1/4" (6mm)	2m	1/4	3300psi	13200psi	Light Blue	Nulan Cara with Twin
SPR230.4.1500.N4	1/4" (6mm)	15m	1/4	3300psi	13200psi	Light Blue	Nylon Core with Twin Braided Synthetic
SPR230.6.1500.N6	3/8" (10mm)	15m	3/8	3300psi	13200psi	Light Blue	Fibre Reinforcement

### **1 WIRE BRAIDED HOSE**

Typical Uses: Medium Pressure Pneumatic Sprayers e.g. NXT 45.

Code	Bore	Length	Threads npt (f)	Max Working Pressure	Min Burst Pressure	Standard Colour	Construction
PA1.4.0300.N4	1/4" (6mm)	3m	1/4	4700psi	18800psi	Mid Blue	Nular Cara with
PA1.4.0750.N4	1/4" (6mm)	7.5m	1/4	4700psi	18800psi	Mid Blue	Nylon Core with One Braided Metal
PA1.4.1500.N4	1/4" (6mm)	15m	1/4	4700psi	18800psi	Mid Blue	Reinforcement

### **2 WIRE BRAIDED HOSE**

Typical Uses: High Pressure Pneumatic Sprayers e.g. NXT 60.

Code	Bore	Length	Threads npt (f)	Max Working Pressure	Min Burst Pressure	Standard Colour	Construction
PA2.4.0300.N4	1/4" (6mm)	3m	1/4	6890psi	27560psi	Red	
PA2.4.0750.N4	1/4" (6mm)	7.5m	1/4	6890psi	27560psi	Red	Nylon Core with
PA2.4.1500.N4	1/4" (6mm)	15m	1/4	6890psi	27560psi	Red	Twin Braided Metal Reinforcement
PA2.6.1500.N6	3/8" (10mm)	15m	3/8	6500psi	26000psi	Red	

### **ARAMID BRAIDED HOSE**

Typical Uses: Very High Pressure Pneumatic Sprayers e.g. NXT 90.										
Code	Bore	Length	Threads npt (f)	Max Working Pressure	Min Burst Pressure	Standard Colour	Construction			
HD2.4.0300.N4	1/4" (6mm)	3m	1/4	10150psi	40600psi	Black	Nylon Core with			
HD2.4.1500.N4	1/4" (6mm)	15m	1/4	10150psi	40600psi	Black	One Layer Braided			
HD2.6.1500.N6	3/8" (10mm)	15m	3/8	8100psi	32400psi	Black	Reinforcement			



struction



# SPRAY PAINTING EQUIPMENT



<u>www.sfeg.co.uk</u> SurfacePrep

### **AIRLESS ACCESSORIES**

We stock a range of fittings and accessories to complement your existing electric, petrol or pneumac spray units.

### **IN LINE FILTER**

These filters fit between the gun handle and the paint hose. They act as a final level of filtration before the gun to remove paint and debris which may have travelled along the hose. This reduces tip blockages and improves quality.

SPECIFICATIONS				
Code	Description	Max Working Pressure	Thread	
210500	Inline Filter Housing	5000psi	1/4"npt M x F	
QF0561100	Combined HP Filter & Swivel	7250psi	1/4"npt M x F	
205264	Fine Element 100 Mesh	205265	Medium Element 60 Mesh	

### **GUN PENCIL FILTERS**

These filters serve the same purpose as the ones above but fit inside the gun handle itself.

SPECIFICATIONS			
Code Description For use in Guns			
287032	Filter - 60 mesh medium	Graco Contractor II and Graco XTR	
287033	Filter - 100 mesh fine		

### **GUN SWIVELS**

These swivels attach between the gun handle and the paint hose. They allow more freedom of movement.

SPECIFICATIONS			
Code	Description	Max Working Pressure	Thread
120-260	Compact HP Swivel	7250psi	1/4"npt M x F
269663	Standard Swivel	3600psi	1/4"npt M x F

### **GUN EXTENSION LANCES**

These lances or extensions each to your airless spray gun and allow the easy painting of floors, or ceilings. Hinged heads can also be added so the Tip can be positioned to spray at a better angle.

SPECIFICATIONS			
Code	Description	Max Working Pressure	Thread
106024	Extension Pole - 1.8m	3600psi	Graco 7/8" M x F
243297	Extension Pole - 0.5m	4050psi	Graco 7/8" M x F
101515	Hinged Head for above		Graco 7/8" M x F
181085	Adapter - Wagner to Graco	4050psi	11/16F x 7/8 M

### **HIGH PRESSURE BALL VALVE**

Used to turn fluid flow on / off on spray systems or drain valves.

SPECIFICATIONS			
Code Description Max Working Pressure			
210657	Ball Valve - 1/4 npt	7250psi	
210658	Ball Valve - 3/8 npt	7250psi	
210659 Ball Valve - 1/2 npt		7250psi	

### **CONNECTORS AND ADAPTERS**

A selection of connectors and adaptors used for purposes such as hose joining.

SPECIFICATIONS			
Code Description Thread			
156971	Nipple	1/4 npt Male x 1/4 npt Male	
157350	Nipple	1/4 npt Male x 3/8 npt Male	
156849 Nipple		3/8 npt Male x 3/8 npt Male	











### **CONVENTIONAL SPRAY PAINTING EQUIPMENT**

Carlisle Fluid Technologies is a leading global manufacturer of products and systems for the supply, application and curing of sprayed materials including, paints, coatings, and powders. The range includes Devilbiss Advanced Spray Guns, Binks Pressure Pots, and Diaphragm Pumps, and Ransburg Electrostatic Spray Painting Equipment.

### **DEVILBISS SPRAY GUNS**

Devilbiss air atomising spray guns are acknowledged favourites of finishers the world over. They can achieve the finest atomisation and highest quality finish of any spraying method. The pattern width and atomising air can be adjusted at the gun whilst spraying for a high degree of flexibility.

### **Typical Application:**

- · Automotive spraying, furniture or plastics spraying.
- Conventional Models give standard high quality spray.
- Trans-Tech models operate at lower air cap pressures for low overspray and paint savings.
- We also stock spares such as service kits, filters, nozzles, and air caps.

### **DEVILBISS MANUAL SPRAY GUNS**

### Features:

- Gravity or Suction Cup Guns are ideal for quick colour changes.
- Pressure Feed Guns are fed using a separate pressure pot or pump. This can double fluid flow and is best for high production rates, or more viscous materials. It also gives more spraying time between refills.
- Guns are available in full sized, mid sized and compact guns for touch-up /spot repair.

### Popular Models:

- **Advanced** Excellent all round model, with wide range of nozzle / cap set-ups.
- GTi Pro Lite full sized model, with enhanced ergonomics and light weight
- JGA HD updated versions of the classic guns used by generations of spray painters.
- SRI Pro a smaller sized spray gun suitable for spot repair work.

### **DEVILBISS AUTOMATIC SPRAY GUNS**

The Devilbiss AG-360 range of spray guns are available in variousgun body formats to provide an all-encompassing and universal automatic finishing solution for all Industrial low pressure applications.

Automatic guns are used on Rotary Machines, Reciprocators & Robots. Using the acknowledged market leading Air Atomisation technology from DeVilbiss, the range of Automatic Guns have been developed to provide a blend of finish quality, engineering robustness and superior Transfer Efficiency.

Designed to function in the tough working environment of the modern finishing industry, these guns give you maximum productivity with minimum downtime.

### Popular Models:

- AG-361 General Purpose automatic spray gun
- AG-362 Automatic Gun with Quick Release Manifold
- AGMD Pro High Precision Model with Certified Air Caps for Robotic Applications generations of spray painters.

.....







SurfacePrep www.sfeg.co.u

### **PRESSURE POTS AND DIAPHRAGM PAINT PUMPS**

Pressure Feed Pots and Diaphragm Pumps are used to feed low pressure spray guns such as the Devilbiss Advanced Gun. When compared to suction or gravity feed methods, pressure feed reduces time between fill-ups, increases application rate, allows the spray gun to be held at any angle and any allows higher viscosity materials to be applied.

### **DOUBLE DIAPHRAGM PUMPS**

### Double Diaphragm Spray Package comprising:

- Cart Mounted pump
- (optionally tripod, or wall mounted).
- Spray Gun.
- Set of air and paint lines.
- · Regulators for pump pressure control on cart.
- Regulators for gun pressure control on cart.
- Suction hose with wand, and coarse filter.
- Pulsation damper with Medium Mesh Filter.

### Advantages:

• Quicker colour changes than with a pressure pot.

### Typical uses:

- Applying primers, base coats and top coats for general metal fabrication, construction, truck and bus, automotive components and touch-up.
- Spraying stains, sealers, lacquers and topcoats for wood furniture.



### **PRESSURE FEED TANKS**

Pressure pots are used to supply paint to a spray gun in order to save refilling time, compared to cup guns. Various sizes are available with and without agitators.

### Features:

- Capacity From 2 Litre Pots, up to 10 Litre, 20 Litre, 40 Litre and 60 Litre Floor Standing Tanks.
- Materials galvanised construction for standard paints, or stainless steel construction for all paints.
- Agitation No agitation, hand stirrer, air driven agitator options.
- Outlet Standard Top Outlet via Suction Tube, or Bottom outlet available for heavy materials.
- · Liners Optional semi disposable liners reduce cleaning time and save coating material.



SurfacePrep www.sfeg.co.uk

### RANSBURG RANSFLEX ELECTROSTATIC SPRAYGUN

The Ransflex is a low pressure air atomising electrostatic spraygun.

### Features:

- Best in class atomization in a compact, lightweight gun.
- Powered by an inbuilt air driven turbine which eliminates the need for an electrical supply, and control box.
- · Light weight, and Ergonomic fit, feel, balance and controls

### **Typical Applications:**

 Aerospace industry, Commercial and off Road Vehicles, Intricate metal components and parts



### **CAN COMPACTOR**

Empty paint and solvent tins can obstruct working areas, and incur heavy disposal costs. A convenient solution is the simple to operate Can Compactor.

It reduces most cans and pails of up to 30 litres to a fraction of their original size. This reduces waste skip transport charges to landfill sites, and helps maintain a safer, tidier workspace.

### **Operation:**

The empty can is placed within the crushing compartment. Closing and securing the door catch starts the crushing cycle. The door can be opened and the crushed Pail removed once the crushing cycle has completed.

### Features:

- CE and ATEX rated.
- Safe and easy operation.
- Safety interlocks ensure the door cannot be opened until the crushing cycle is complete.
- ATEX rated and pneumatically powered for increased safety, and to eliminate the need for electrical wiring.

.....

Low Maintenance.





**SPRAY PAINTING EQUIPMENT** 

elcometer

Determining the quality of the painted surface is essential to prevent potential costly future failure, recall and rework. This requires checks both before, during, and after painting. We supply the full range of products from the market leaders Elcometer and the popular models are shown below. All of the products shown can be supplied with calibration and / or conformance certificates at additional cost.

### **PAINT THICKNESS METER**

The Elcometer range of digital coating thickness gauges has been specifically designed to provide highly accurate, reliable and repeatable coating thickness measurements on almost any substrate, whether ferrous or non-ferrous. Dry Film Thickness can be measured on either magnetic steel surfaces or non-magnetic metal surfaces such as stainless steel or aluminium using a digital coating thickness gauge. The principle of electromagnetic induction is used for non-magnetic coatings on magnetic substrates such as steel. The eddy current principle is used for non-conductive coatings on non-ferrous metals substrates.

Two styles are available, the basic gauge with an integral probe and the separate probe version which allows difference probes to be used with the same gauge. Three models are also available including the standard B model, the intermediate model S which includes bluetooth connectivity and the advanced model T. See our data sheets for full details and technical specifications.

### **DIGITAL DEWPOINT METER**

The versatile 319 Dew Point Meter is able to measure and record the following climatic parameters:

Relative humidity

Air temperature

Surface temperatureDry Bulb temperature

Dewpoint temperature

 External temperature correction (K-type) RDER• Specific humidity

• Wet Bulb temperature

TΔ (the difference between surface temperature and dewpoint)

### **CROSS HATCH CUTTER AND ADHESIVE TAPE**

The Cross Hatch Cutter is a multi-blade cutting tool which allows an assessment to be made of the adhesion resistance of coatings to separation from substrates when a right-angled lattice pattern is cut into the coating and penetrates through to the substrate.

The Cutter is used In conjunction with Adhesion Test Tape has an adhesive strength of 9.5N per 25mm width and is transparent to ensure correct adhesion to the coating.

### PULL OFF ADHESION TESTER

The Elcometer 506 Pull-Off Adhesion Testers are lightweight, portable, easy-to-use and are suitable for measuring the pull-off adhesion of coatings up to 50MPa (7250psi) either on-site, or in the laboratory.

The design of the Elcometer 506 adhesion testers ensures that a uniform force can be easily applied throughout the range by smoothly rotating the gauge's crank handle, ensuring repeatable adhesion results to an accuracy of  $\pm$ 1%. The Elcometer 506 adhesion tester's quick connect coupling allows the simple attachment of 14.2mm, 20mm or 50mm diameter dollies which, together with a wide range of accessories, allows coating adhesion testing on flat, curved, thick and thin substrates - including metal, wood, concrete and other fibrous materials. The 506 test head (actuator) has been designed to be small, ergonomic and lightweight – ideal for single handed testing of coating adhesion even in awkward or confined spaces.

### **BRESTLE SALT TEST KIT**

A Chloride Test or Salt Test on steel using the Bresle Patch method will help to prevent coating failure due to salts such as chlorides and sulphates contaminating the surface prior to the coating application. This contamination can be tested quickly and simply using the Bresle Method to ensure the correct surface cleanliness. Complying with International Standards: ISO 8502-6 and ISO 8502-9.

### SALT CONTAMINATION METER

The Elcometer 130 Salt Contamination Meter quickly and accurately measures the level of soluble salts on surfaces over 4 times faster than Bresle equivalent test methods.

- Fast reading rate allows multiple tests to be completed efficiently
- Automatic temperature compensation ensures accurate results
- Pressure plate ensures a constant and uniform pressure to the paper
- Non-oxidising gold plated contacts ensures lifetime accuracy
- Fully portable hand-held, an ergonomic design ideal for use in the field
- Dust and water resistant rugged design equivalent to IP64
- Stores up to 100,000 readings in 1,000 alpha numeric batches
- USB and Bluetooth® data output to ElcoMaster® software











### SPRAY EXTRACTION BOOTHS

### A spray booth is a necessity for every spray painting operation to:

- Effectively Extract material overspray from the work area.
- Control Environmental Emissions through the combination of appropriate Filtration Media and correctly specified Ductwork and Termination Cowl.
- · Comply with legal Health and Safety requirements as stipulated in Control of Substances Hazardous to Health (COSHH) regulations.
- Reduce fire hazards from combustible fumes.

### **DRY FILTER BOOTH**



Our Dry Filter Spray Booth offers the simplest and most economical extraction answer in many installations and can be supplied as a full height booth or compact bench booth for small objects. The paint laden air is drawn by an exhaust fan through a layer of filter media before being exhausted to atmosphere. The filters are easily replaced when contaminated with spray material.

### WATERWASH BOOTH



Our Waterwash Spray Booths are ideal for medium and high production applications. The paint laden air is drawn, via an exhaust fan, through ducts, where water jets efficiently scrub the air. A water curtain on the booth face also initially catches overspray. The over-sprayed paint is contained in the water which cycles back into the tank. The clean air exhausts to atmosphere.

### FEATURES AND ADVANTAGES OF BOTH TYPES

- Technical specifications fully meet EPA and CE accreditation requirements.
- Airflow through booth spraying area is 0.7m / sec (140/min) as specified by EH9 guidelines.
- · Range of sizes available to suit most applications.
- Standard Modular Range gives high guality production and easy installation.
- Bespoke range for individual customer requirements such as additional height or depth, dividing panels.
- Externally mounted (out of air-stream) motors with belt driven impellers. •
- Choice of Axial or Centrifugal Fan for reduced noise levels.
- Option for Lighting inside booth canopy behind wired safety glass.

### **OPTIONAL INSTALLATION SERVICES**

- · Delivery to your site.
- Mechanical Assembly and Installation.
- Supply and installation of Ductwork and Cowl.
- · Electrical Installation.

### **LEV TESTING**

It is a legal obligation of an employer to carry out regular testing of all extraction systems including spray booths, as specified under Control of Substances Hazardous to Health (COSHH) regulations and the guidance in HSG258. The LEV test interval is every 14 months for most spray booths. We can carry out this service on either a booth supplied by ourselves or an existing booth. We can inspect and test to ensure that it is operating effectively and provide certification. If the extraction fails the test we will provide advice and recommendations on necessary improvements. Our engineers are qualified to P601 or P602 level of competence.

.....









### **EXTRACTION FILTERS**

The demand for efficient air filtration systems in industry has never been greater. Stringent specifications for clean, pollution free environments have to be maintained, and at the most economical cost. We supply a range of filter types for your spray booth, powder booth, or blast room extraction.



ORDER CODES				
Code	Description	Typically use Size		
PAINTSTOP	Paintstop Roll is designed to collect paint overspray in spray booths. Constructed from continuous filament glass fibres with an open weave pattern. Recognised by its green and white colour.	ith an open weave		
PST290	A dual stage synthetic product often used Spray Booth as an alternative to paint stop. Extraction		1m x 20m	
B207229	Pleated Spray Booth Filter.		0.9m x 9.2m	
B207229SEF	High efficiency version of above with additional synthetic media.		0.9m x 6.0m	
ORANGETAG	Combination filter with layered card and a synthetic backing.		1m x 10m	
FDC Pleated Cartridge Filters - Typically used for filtering dusts. Their pleated construction allows them to be very compact relative to the amount of airflow passing through them.		Shot-blasting or Powder Coating extraction dusts	Variety of sizes to suit application.	
TA600	An high efficiency air input filter normally used in spray room roofs.		Various	
GP	Box Filters containing paintstop glass fibre media.	Spray Room Input Filtration	0.6m x 0.6m	
PP	Box Filters containing pleated panel media.	paci ini acioni	and other	





### **BOOTH CHEMICALS**

We supply a variety of products to ensure the efficient and safe operation of the spray booth.

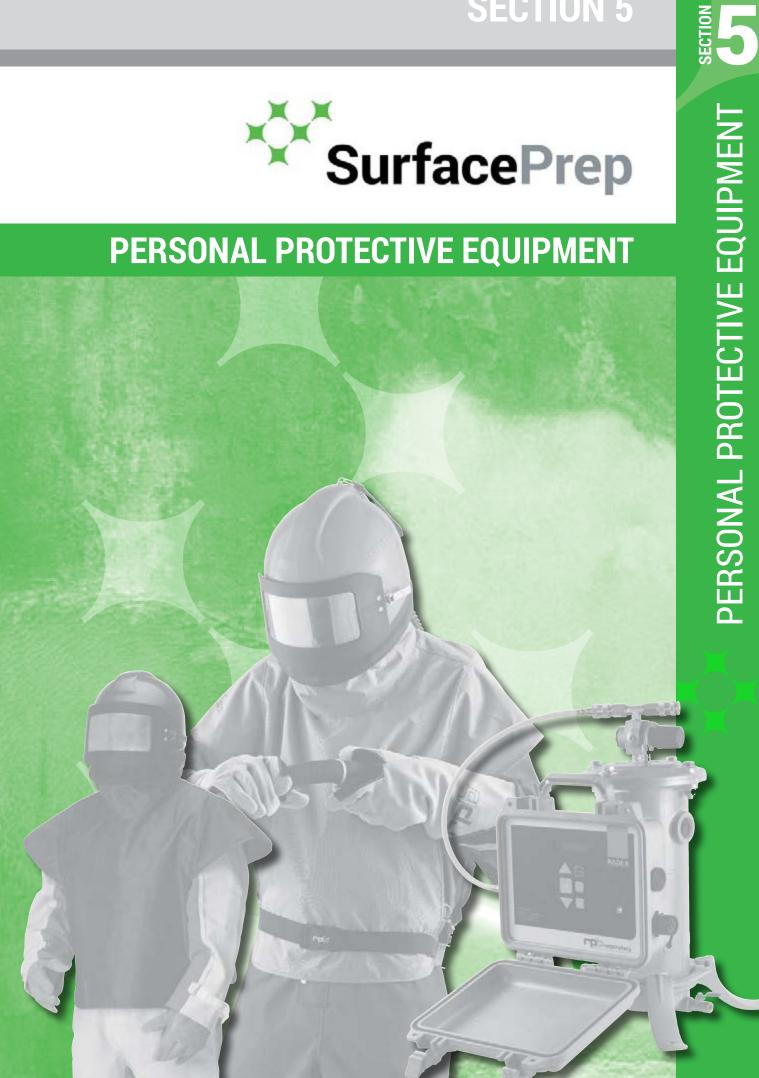
ORDER CODES				
Code	Code Description			
B4712	Liquid Denaturant - added to water wash booths to treat and denture paint. Helps prevent clogging of pipes and jets.	25 Litre		
D8805	Foam Suppressant - minimises build up of foam in water wash booths.	20 KG		
C8705B	Bactericide used to control bacteria and odours in water-wash paint spray booths.	1 Litre		
C-190	Oven Coating - a tacky liquid applied to oven walls to trap airborne dusts and contamination.	25 Litre		
G4602	Propeel Peelable Booth Coating - a protective coating which is sprayed onto booth surfaces. It dries into a plastic film, which can be peeled away when solid.	25 Litre		
G4604	Alternative Version of G4602: Clear Coating for Lights	25 Litre		
D3009	Tack Cloths - for preparing a dust free surface prior to painting.	50		







# PERSONAL PROTECTIVE EQUIPMENT



### **RPB NOVA 3 BLAST HELMET**



### **RPB NOVA 3 BLAST HELMET**

The selection and use of the correct PPE is essential to effectively protect employees from risk or harm by creating a barrier against workplace hazards. As part of a system our RPB Nova 3 Blast Helmet provides essential protection from impact of abrasive, noise, and respiratory hazards. The RPB Nova 3 Blast Helmet is our flagship helmet, and combines breakthrough protection technology with advanced comfort, convenience, and safety.

- · Worlds most advanced shot blast helmet
- Extra large Viewing Window provides excellent vison
- · Patented Inner Lens replacement takes around 10 seconds.
- · Large Tough Window Latch can released wearing gloves
- Tear Off Lens System ensures one outer lens is removed at a time
- Motorcycle padded fit helmet, ensures highest levels of comfort, and turns with your head.
- Waterfall Air distribution, eliminates lens fogging, and keeps head cool
- Bellow Seal System keeps dusts and particles out
- Field Serviceable all parts can be either replaced by hand or using an Allen Key
- Option 4000-01 Cool Air Tube
- Option RPB® C40 Climate Control Device the ultimate climate control device, which can Heat or Cool the supplied air
   with the slide of a lever
  - Note picture shown with Optional Blast Light.

SPECIFICATIONS				
Applicable Respiratory Standards	Assigned Protection Factor	Air Supply Requirements	Air Supply Quality Requirements	Weight
BS EN 14594	1000	235 - 425 litres / min	EN 12021 or better	1.49kg

ORDER CODES AND POPULAR SPARES				
Code	Code Description Code Description			
NV3-713	Helmet with cool air tube, cape, and muffler.	NV3-735	Head Liner Foam Padding	
NV3-725	Tear Off Lens - Pack 50	NV3-726	Visor Kit incl. Hinge and Latch	
NV3-722	Inner Lens	NV3-732-A10	Side Padding Foam - Standard	
NV3-724	Intermediate Lens - Pack of 50	NV3-732-A15	Side Padding Foam - Thick	
NV3-750	28 Nylon Cape	NV3-733	Side Padding Covers - 5 pairs	
NV3-751	38 Nylon Cape	NV3-731	Side Padding Frames - Left and Right	



грр

SurfacePrep www.sfeg.co.uk



### NOVA 2000 BLAST HELMET

### The Nova 2000 is a proven favourite.

- Air duct system diffuses an even air flow through the helmet.
- Protection via outer, intermediate (optional), and inner viewing lenses. Luxurious foam padding ensures helmet sits comfortably on your head.
- · Low Flow Indicator in view shows if air flow drops below minimum.
- Sound deadening foam makes helmet one of the quietest on the market.
- Tough nylon cape and detachable inner muffler.

SPECIFICATIONS			S	
Applicable Assigned Respiratory Protection Standards Factor Requirements			Air Supply Quality Requirements	Weight
BS EN 271:1995	1000	> 170 l/min	EN 12021 or better	2.88g

	NOVA 2000 SPARES				
	Code Description				
	NV200HC	NV200HC Nova 2000 Helmet Complete with Cape and Climate Control Tube			
	NV2017	V2017 Tear Off Outer Visor - pack 50 NV2018 Inner Visor - Pack 10			
NV2002/XL Nylon Cape - standard / X-Large NV2016CE Belt / Regulator				Belt / Regulator	



### **DEFENDER II BLAST HELMET**

### The Defender is a popular choice with contractors due to its simple rugged design.

- Fully CE Marked with low airflow indicator.
- Lightweight, robust, rubber coated, glass fibre re-enforced polyester construction.
- Triple protection screen system consisting of a polycarbonate inner, glass intermediate, and protective wire mesh.
- Detachable cape and muffler.

SPECIFICATIONS						
Res	plicable piratory andards	Assigned Protection Factor	Air Supply Requirements	Air Supply Quality Requirements	Weight	
BS EN	271:1995	1000	> 130-220 l/min adjustable	Air supply to EN 12021 standard or better	2000g	

### ORDER CODES AND POPULAR SPARES

Code	Description	Description					
JH40210	Defender Helmet comp	Defender Helmet complete with air flow regulator, and heavy duty cape and muffler.					
JH40220 Mesh Outer - each		A000308	Cape with muffler	JH40230	Glass Intermediate - each		
A001979	Window Frame	JH14010P	Inner Lens - each	A160472	Regulator and Silencer		



APOLLO 600 HELMETS			
Code	Description		
APH600E	Apollo 600 helmet complete with air flow regulator, cape and muffler		
APH600T6	Appollo 600 - Outer Lens - Pack 6 tear offs		
APH60001 Appollo 600 - Intermediate Lens - each			
APH0002	Appollo 60 - Outer Lens - Pack 6 tear offs		
APH0002/100	Appollo 60 - Outer Lens - Pack 100 tear offs		
APH4367	Appollo 60 - Inner Lens - each		
VS10/100	Appollo 60 - Single Outer Lens - pack of 100		
APH4373	Appollo 60 - Intermediate Lens - pack 100		

**NORTH** by Honeywell

### **BLASTING AND PAINTING PPE AND AIR TESTING**

The selection and use of the correct Personal Protective Equipment is essential to effectively protect employees from risk or harm by creating a barrier against workplace hazards.







### **BLAST SUITS**

Our blast suits protect the operator from the impact of rebounding abrasive. Cuffs and ankles are secured with a buckle to stop abrasive from entering the suit.

ORDER CODES AND POPULAR SPARES				
Code	Description			
NV3-755	RPB Blast Suit in Nylon and Cotton			
IN-BS-Size Blast Suit in Leather and Cotton				
DESCRIPTION CHEST SIZE				
Medium	52"			
Large	54"			
X-Large 56"				
XX-Large	58"			
XXX-Large	60"			

HAND PROTECTION			
Code	Description		
GL1	Blasters Gauntlets (Leather / Cotton) per pair		
GL2 Rigger Gloves (Leather / Cotton) per pair			
RG1	24" Rubber Gauntlets per pair		
RG4	24" Rubber Gauntlets - heavy duty - per pair		
DWG-8	Nitrile Gloves - pack 100		

	OTHER SAFETY EQUIPMENT
Code	Description
SCH1	Hard Hat - complete (for use with Satblast and Blast & Vac)
SCH3	Visor Carrier
SCH4	Visor
SCH5	Ear Defenders
DP-M/L/XL	Tyvek Classic Coverall - Medium / Large / X-Large
EP3	Ear Plugs - with cord
EP4	Ear Plugs - non corded
EARDEFEND	Ear Defenders
PELTOR-H510F	Ear Defenders - folded
EYS1	Safety Glasses
EYG1	Safety Goggles
DH1	Disposable Tyvek painters hood
JH14203B	Bedford Cord blasters hoods

SECI

SurfacePrep www.sfeg.co.uk



### **RADEX FILTER**

The Radex Breathing Air Filter is a 6 stage cartridge filter which can remove oil / water mists and particulate pollutants down to 0.5 micron from the compressed air stream. The ideal companion to the NOVA 2000 Blast Helmet.

- Removes moisture and particulates down to 0.5 micron and odour from the compressed air stream.
- Date Sticker ensures you can schedule filter cartridge replacement.
- Safety Valve safeguards the filter / respirators from over pressure.
- Outlet Pressure Regulator.
- · Can be mounted in a wall or floor position via twist and lock mount.
- Drain Tap Allows easy draining of collected condensates.
- · Can be supplied with a variety of inlet / outlet options such as claw coupling.

SPECIFICATIONS				
Filtration	6 Stage			
Capacity	1-2 helmets in standard form			
Safety Valve	125psi			
Standard Inlet / Outlet	1" bsp / Quick Release Couplings			

ORDER CODES AND POPULAR SPARES				
Code	Description			
04-900	Radex Breathing Air Filter as shown for 1-2 helmets			
04-960 Conversion kit to run up to 6 helmets				
APF3100	Replacement Cartridge for Radex - flanged style (Also fits Bullard type filters)			
4F70433	Claw Coupling for Inlet fitting			
04-916	Safety Valve			
CPF03547	Replacement Cartridge for Clemco Type Filters - non flanged			







### **NORGREN FILTER**

The Norgren Breathing Air Filter is a popular two stage breathing air filter often fitted to our Portable Blast Pots.

SPECIFICATIONS				
Filtration	2 stage Coalescing and Carbon			
Capacity	1 helmet			
Standard Inlet / Outlet	1/4 bsp female			

ORDER CODES AND POPULAR SPARES			
Code	Description		
JHAAF1	Norgren Filter with mounting bracket, metal bowls and auto drain		
BAF-40S	As above with polycarbonate bowls		
BAF1 Service Kit with 3 filter elements, o rings and drain			

• The filters above do not remove toxic gases such as carbon monoxide / carbon dioxide.

 The filters only provide the correct protection when used in accordance with manufacturer's instructions which are enclosed with each purchase.

..... 5

# PERSONAL PROTECTIVE EQUIPMENT

### **AIR QUALITY TEST EQUIPMENT**

### **AIR QUALITY TEST KIT**

COSHH states there is a responsibility under HSE requirements to provide fit for purpose safety equipment for all employees that may work in an environment or carry out a process which may be hazardous to the employee's health.

Breathing air quality must be tested every 3 months or whenever a portable compressor is moved to a new location - whichever is the shortest period. To ensure that the air quality being supplied to a respirator helmet is safe to breathe in accordance with the requirements under BS EN 12021 and COSHH Respiratory Code of Practice we supply our Breathing Air Quality Test Kit. Using disposable chemically reactive tubes which change colour upon presence of contaminants, this can be used to spot check the content of compressed air for:

- Airflow.
- Carbon Monoxide.
- Carbon Dioxide
- Water Vapour.
- Oil Vapour.



ORDER CODES						
Code	Code Description					
BATK1	ATK1 Breathing Air Test Kit including a set of four x 10 gas detection tubes					
DAVT-1103/10	X3/10   Carbon Monoxide Test Tube x10   DAVT-1104/10   Carbon Dioxide Test Tube x10					
DAVT-1105/10 Oil Mist Test Tube x10 DAVT-1106/10 Water Vapour Test Tube x10						





### **RPB® GX4 GAS MONITOR**

Dangerous levels of toxic gases can cause fatal injury or death. The GX4 is an intelligent gas monitor that has the ability to detect up to 4 gases, giving you peace of mind.

- · View your air quality from any device.
- Check readings from the informative illuminated display on the unit.
- Results are displayed in real time.
- You also have the ability to download logs and more.
- Connect from your laptop, tablet, phone or via a network.
- Pre-calibrated gas sensors that last for up to 2 years.

SurfacePrep www.sfeg.co.uk

### PAINT SPRAY MASKS



### **AIRVISOR 2 AIR FED MASK**

The AirVisor 2 face mask is supplied from a suitable compressed air supply. The positive pressure inside the head-piece ensures the sprayer only breathes clean air. The use of such systems with isocyanates paints is a legal requirement in the UK. A practical solution for operator respiratory protection in paint shop, powder coating application, or industrial spraying environments where a high level of protection is required from a wide variety of paints including isocyanates, dusts, powders.

- · Low Air Flow warning device / whistle.
- Diffuser provides optimum airflow inside headpiece.
- Belt flow regulator and activated carbon filter.
- · Disposable Visor Covers protect the main visor and maintain optimum vision.
  - Wide variety of spares available.

SPECIFICATIONS							
Applicable Respiratory Standards	Air Supply Quality Requirements	Weight	Air Inlet				
EN14594:2005	40	260-290 l/min	Air supply to EN 12021 standard or better	1100g	Series 25 Style QR Coupling		

### ORDER CODES AND POPULAR SPARES Code Description DMAK-0023E Air Visor 2 Air Fed Respirator complete with air flow regulator, carbon filter and full face headpiece MPV-44 Tear Off Outer Visor - pack 50 25AAK13 High Flow Quick Release Body 1/4" male DTVS-1504



Carbon Cartridge - each

DAVS-1404

### **RPB T-LINK PAINT SPRAYING MASK**

### THE T-Link RESPIRATOR - DESIGNED TO WORK WITH YOU, NOT AGAINST YOU!

Inner Visor - each

The RPB T-Link enables you to experience true freedom of movement in your environment, extermly lightweight, the T-Link lets you adjust to your fit and to accommodate the accessories you need for your role. Designed for function, comfort and durability.

Available for use as an air fed or powder air mask.





### AIR FED GRINDING & WELDING HELMETS

### THE Z-LINK® RESPIRATOR - IS THE MOST VERSATILE RESPIRATOR IN THE WORLD.

The Z-Link is a multiuse respirator for a number of different applications where there is a need for protection from airborne contaminents, eye/face protection and head protection; such as welding, grinding, construction and other industrial applications.

The optional Quiet-Link ear defender system can add hearing protection.

The Z-Link also has various great options including the Z-Link+ high guality automatic welding visor attachment. Vison-Link light attachment and Comms-Link in helmet communication system allowing hands free radio communication.

### **T200 LIGHT WEIGHT RESPIRATOR**

The RPB T200 enables you to experience true freedom of movement in your environment, extermly lightweight (407g) the T200 lets you adjust to your fit and to accommodate the accessories you need for your role.

Designed for function, comfort and durability. Ideal for powder coating and light sanding operations etc

Honeywell

**SECTION 6** 



# **HIRE AND SITE EQUIPMENT**



### **INTRODUCTION TO HIRE EQUIPMENT**

The majority of the equipment we sell can be supplied for both short and long terms hire periods. Delivery and collection can also be arranged throughout the UK.



### HIRE FLEET EQUIPMENT

- · Standard Abrasive Blasting Equipment Blast pots small to large capacity.
- · Wet Blasting Equipment Satblast dust free wet blast machines.
- Towable Diesel Air Compressors 170cfm, 265cfm, 375cfm, and 400cfm (Manchester Branch)
- Dust Free Vacuum Blasting Equipment Blast & Vac full size, Eductomatic small sized.
- Electric Abrasive Recovery Equipment Munkebo grit recovery systems with collection hopper.
- · Pneumatic Abrasive Recovery Equipment Hoggajet recovery systems with collection hopper.
- Blast Rooms.
- · Site Shotblast Dust Extraction Units.
- Air Extraction Site Air Mover and Site Paint Fume Extractor.
- **Dehumidifier** our desiccant site unit is suitable for drying the air before blasting and painting operations.
- · Powder Coating Equipment Gema.
- Paint Spraying Equipment Graco Electric or Petrol spray units for decorating or contractor.
- · Paint Spraying Equipment Graco NXT / King Pneumatic Airless paint spray units.
- Texture Coating Equipment Portaspray Gun and Pot.
- Other equipment Portable Breathing Air Sets, Transformers, Spray Lance extensions, needle guns etc.
- Personal Protection Equipment We can also supply all the necessary PPE you need such as helmets, masks, coveralls and gloves.

### WHAT WE NEED TO KNOW

- What power source is available electric 110v, 240v or 415v compressed air, or neither.
- What type of paint / materials you are going to spray or blast.
- What length of hose is required from the machine to the gun or nozzle.

With this information we can recommend the best machines and accessories for your project and ensure the equipment meets your expectations.

### WHAT WE REQUIRE

- If you hold a trading history or credit account:
- Official Purchase Order on letterhead.
- If you do not hold a credit account:
- Deposit and 1 weeks hire up front, payable by credit card.
- <u>Two</u> forms of ID (such as photo driving licence and passport).
- Company letterhead if applicable.

### INSURANCE AND TERMS OF HIRE

- Insurance Customers are responsible for the security of any equipment until back at our premises. Insurance cover should be 'NEW' for 'OLD'.
- Terms and conditions All hire is subject to The SFEG Group Terms and Conditions of Hire a copy of which can be provided on request.
- Training Under most circumstances we can give brief instructions on using the equipment. Full training courses if required are also available.
- Emptying / cleaning / damage A charge is applicable to any equipment not emptied or cleaned / flushed through before return, or damaged.

.....



ECTION

IRE AND SITE EQUIPMEN

### **DUST EXTRACTION UNITS FOR BLASTING OPERATIONS**

HIRE AND SITE EQUIPMENT

The extraction of dust generated by abrasive blasting is an important issue due to visibility, environmental impact, and operator safety.



### **DUST EXTRACTORS**

Our portable dust extractors offer a purpose built solution, and are based on our Air Pulse Cartridge Dust Collector with adaptations to suit the rigors of site conditions. On many large site jobs the structure to be blast cleaned such as bridge steelwork is totally enclosed using an enviro-wrap system and our dust extractors can then be connected via flexible ducting to the enclosure to effectively remove the dust.

- · Available for both sale or hire.
- Portable our dust extractors are skid mounted and have lifting eyes and can be moved to and from and around site by a fork lift, crane, or hiab.
- Waste Disposal Our robust portable extractors feature either collection bins (with plastic bag liners) designed to be emptied whilst the collector is still in operation to minimise downtime, or plastic bags on the bottom of the extractor ready for disposal.
- Flexible ducting is used to connect the extraction unit to the blasting enclosure and extraction rates are typically 6,000cfm.
- Power the extraction fan has a higher pressure rating than many extractors, allowing for long lengths of flexible ducting commonly used on site applications.

MODEL	6000cfm
Dimensions (metres)	2.90 high x 2.2 long x 1.4 wide
Dry Weight (kg)	1100kg
Power Required	11 Kw - 415 V 3 phase
Generator Required	60 KVA
Generator Breaker Required	63 amp Type D Breaker
Power Connection	32 Amp 5 Pin Plug
Duct Size	18"
Application	Dust extraction from shot blasting process. Not suitable for paint fumes
Solids to be handled	Abrasive Dust
Filter type	Reverse Jet Filter
Dust disposal method	Dust storage bags
Explosion rating	Non-explosive



Our pneumatic and electric abrasive recovery units allow the clean up, and transport of used blast media. Re-usable abrasive can then be recycled or expendable abrasive emptied into a skip for safe disposal.



### **MUNKEBO**

The Munkebo abrasive recovery unit is designed for the retrieval and transport of abrasive media. The machine is electrically powered and designed to substantially reduce abrasive retrieval and site cleaning costs.

The units are driven by a high powered electric induction motor coupled to a heavy duty vacuum pump. The cyclone filter section is fitted with safety relief valve and automatically sequenced reverse jet filter system.

The Munkebo can recover spent abrasive up to 75 metres (using the MB3000), depending on abrasive size and type.

The recovered media is collected in a storage silo where it can either be re-used or emptied into a waste skip, as required.

The Munkebo is available for sale or hire in 2 sizes and is normally used in conjunction with a media Storage Silo.

MODEL	A6-55	MB2000	MB3000
Dimensions (metres)	1.6 x 1.5 x 2.6	2.3 x 1.5 x 2.4	3.0 x 1.5 x 2.4
Dry Weight (kg)	2000kg	2100kg	2850kg
Power Required	55Kw - 3 phase	45Kw - 415V 3 phase	75Kw - 415V 3 phase
Generator Required	150KVA	125KVA	200KVA
Generator Breaker Required	150 amp	125 amp Type D Breaker	200 amp Type D Breaker
Recovery Rates	Up to 3-10 T/Hr	3-10 T/hr	3-15 T/hr
Max Recovery Distance	Up to 45m	40m	70m



### HOGGAJET

The Hoggajet is an air operated abrasive recovery system which has been tried and tested over many years in arduous situations and found to an be efficient, and cost effective machine for the recovery of both expendable and re-usable abrasives.

Material is recovered through the gulper suction head and is drawn via the hose into the cyclone. The cyclone separates the dusts from the reusable grit which falls under gravity into the hopper for re-use.

Dusts are drawn into the filter box which filters the air through Filter Socks. Clean air is discharged through the JetPump and silencer to the surrounding atmosphere.

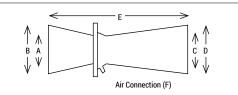
### Available for Sale or Hire.

HOGGAJET			
Dimensions Filter Box	79" x 53" x 52"		
<b>Dimensions Cyclone</b>	86" overall height x 43" x 37"		
Dry Weight (kg)	540kg		
Compressed Air Required	250cfm @ 100psi		
Suction Hose	2.5" dia		
Recovery Rate	upto 2.5 T/hr		

SurtacePrep www.sfeg.co.uk

### **AIR MOVERS, HOSE AND DUCTING**









### **VENTURI AIR MOVERS**

Our site air movers offer a portable and simple way to extract dust and fumes.

- Fully air driven.
- · No moving parts works on Venturi effect.
- Air Inlet 3/4 bsp male or claw.
- · Can be used as an exhaust unit for dusts or fume.
- · Can be used as a blower unit to provide fresh air.

### Normally used with flexible ducting to channel the exhaust air.

- Standard Version in fiberglass.
- Anti Static Version included conductive fiberglass and earth strap and is Ideal for use in hazardous environments.

DIMENSIONS	А	В	С	D	Е
Code	8"	11"	12"	14"	34"
WEIGHT		EXTRACTION @ 60psi		EXTRAC @ 100	
8kg		2000cfm		3400c	fm

GREEN SUCTION HOSE		
Typical applications: Abrasive recovery and transport.		
Code	Description	Coil Size
JH224HD20	Suction Hose 2"	30m
JH224HD25	Suction Hose 2-1/2"	30m
JH224HD30	Suction Hose 3"	30m
JH224HD40	Suction Hose 4"	10m
JH224HD50	Suction Hose 5"	10m

CLEAR SUCTION HOSE		
Typical applications: A very flexible suction hose used on our Blast & Vac systems for Dust Transport. Coil Size: 10m.		
Code	Description	
H250	2.0" DIA Urethane Hose x 10m	
H255	2.5" DIA Urethane Hose x 10m	
H302	3.0" DIA Urethane Hose x 10m	

### HEAVY DUTY EXTRACTION DUCTING

Typical applications: Used for shotblast dust extraction on units such as our Portable Dust Boxes, and Vacuum Air Movers. Coil Size: 10m.

Code	Description
DUCT16	Duct 400mm x 10m
DUCT20	Duct 500mm x 10m
DUCT24	Duct 600mm x 10m

# SurfacePrep www.sfeg.co.uk


SECTION

# **SECTION 7**

SECTION



# **SERVICE AND TRAINING**



# SERVICE AND TRAINING

### SERVICE, REPAIRS AND TESTING



### BACK-UP SUPPORT



### SCHEDULED MAINTENANCE AND CALL OUT SERVICE

Our back-up support includes a team of factory trained service engineers who have many years of experience in the service and maintenance of blasting, painting, and powder coating equipment. We only use genuine manufacturer spares and by regular servicing you can ensure:

- Highest operating efficiency of your equipment.
- · Lowest abrasive / paint usage.
- · Optimum quality of your blasting or painting.
- · Optimum speed of work.
- Lowest downtime.
- Safe operation.

### We offer the following services:

- Scheduled Maintenance on Spraying and Blasting Equipment.
- · Authorised Graco and Gema Service Centre.
- Planned preventative maintenance contracts.
- Emergency machinery breakdowns.

### BLAST POT PRESSURE TEST SERVICE

We can carry out Pressure Testing on all types of Blast Pots from all manufacturers.

- A Blast Pot is a pressure vessel and is subject to inspection as required by legislation and your insurance company. The blast pot owner is obliged to observe regulations governing pressure vessels of this type.
- We can carry out an internal and external visual inspection and Hydraulic Pressure Test on your blast vessel. After the inspection we will either pass and certify the blast pot, or give you a report on the recommendations required to repair.
- We recommend hydraulic pressure testing should be carried out at least once of every 12 months, or in accordance with your local, company, or insurance regulations, whichever is sooner. Should any damage occur to the vessel in between inspection then it should be taken out of service immediately and contact us for advice.

.....



### LOCAL EXHAUST VENTILATION TESTING

- It is a legal obligation of an employer who uses local exhaust ventilation to control dust or fume, vapour to ensure that it is operating effectively and is in good repair.
- HSG258 'Controlling airborne contaminants at work: A guide to local exhaust ventilation' states that COSHH tests must be carried out at least once every 14 months on Local Exhaust Ventilation Systems.
- This includes Spray Booths, Spray Rooms, and Blast Rooms.
- We can carry out this service on either extraction supplied by ourselves or an existing installation. We can inspect and test to ensure that it is operating effectively and provide certification.
- If the extraction fails the test we will provide advice and recommendations on necessary improvements.

### BREATHING AIR QUALITY TESTING SERVICE

- Breathing air quality must be tested every 3 months or whenever a portable compressor is moved to a new location whichever is the shortest period. This is to ensure that the air quality being supplied to the helmet is safe to breathe and in accordance with the legal requirements under BS EN 12021 and COSHH Respiratory Code of Practice.
- While most portable or wall mounted breathing air filters can remove Oil mist, Water Vapour and Particulates, they may not remove harmful gases such as Carbon Monoxide and Carbon Dioxide.
- We can perform tests at any air point on your site to meet your legal obligations, covering:

Air Flow, Oil Mist, Water Vapour, Carbon Monoxide, Carbon Dioxide, Oxygen levels.

We provide documentation of the results. If any test exceeds the recommended maximum contaminant we will give advice and recommendations on necessary improvements.

### **TRAINING COURSES**

Our comprehensive training courses normally quickly pay for themselves through the improvement in efficiency generated by the knowledge of achieving the best results from the correct equipment, media choice and set-up.





### LOCATION

Courses are normally at our training facilities in Manchester but can be at the customers premises if required.

### SHOTBLASTING TRAINING COURSES - DESCRIPTION

- · Trainees learn the most efficient selection and use of equipment.
- All courses incorporate essential safety instruction.
- · All trainees receive a certificate of attendance.
- · Courses can be run for a minimum of 3 people up to a maximum of 8.
- · Bespoke courses can be arranged to meet customers specific needs, covering particular topics or equipment.
- Questions will be encouraged at any time, including site specific queries. Attendees will be shown an overview of alternative types of equipment including common problem solving.
- · The emphasis will be on safe operation and good housekeeping at all times.
- Our training courses are attended by both operatives completely new to the industry or by experienced blasters and painters who need a refresher course.
- All course dates are planned to suit customer requirements.

### **EXAMPLES OF COURSE CONTENT**

### Blast Pot Operation, Safety and Maintenance - 1 Day

- · Purpose and alternative methods of surface preparation.
- Advantages of blast cleaning.
- · Types of blast cleaning equipment dry, wet, vacuum etc.
- The principles and layout of a pressure blast pot.
- · Valves and safety systems.
- Air supply requirements.
- Use of hose and accessories.
- Nozzle selection.
- Choice of abrasive.
- Safe operation awareness of risks associated with blasting and blast equipment, do's and don'ts, use of safety deadman remote control system, use of correct ce marked ppe, air quality, noise, coshh.
- Inspection and testing of finished surface standards and measuring equipment practical session.

- Equipment set up, operation and maintenance.
- Questions.
- Troubleshooting.
- · Routine cleaning and on site maintenance.

# SurtacePrep www.sfeg.co.uk